13TH ANNUAL REPORT

FOR THE YEAR ENDED 31 OCTOBER 2018





SOUTH SYDNEY MEMBERS RUGBY LEAGUE FOOTBALL CLUB LIMITED ACN 118 320 684









CONTENTS

CHAIRMAN'S REPORT 06 SOUR NRL PREMIERSHIP MATCH RESULTS AND AWARDS 32

100 GRADE GAMES 07 NRL PLAYER RECORDS FOR SEASON 2018 AND 2018 NRL LADDER 34

FINANCE REPORT 10 SOUP RESULTS 35

HARVEY NORMAN NSW WOMENS PREMIERSHIP RESULTS PREMIERSHIP RESULTS 78

SOUTH SYDNEY DISTRICT RUGBY LEAGUE FOOTBALL CLUB LIMITED

CORPORATE PARTNERS

24

Directors' report PAGE 11

Lead auditor's independence declaration PAGE 13

Statement of Profit or Loss and other comprehensive income PAGE 14

LIFE MEMBERS

Statement of changes in equity PAGE 14

Statement of financial position PAGE 15

Statement of cash flows PAGE 15

Notes to the financial statements PAGE 16

Directors' declaration PAGE 20

Independent Auditor's report PAGE 21

SUMMARY OF FINANCIALS

CHAIRMAN'S REPORT

Dear Members,

I began last year's report with a comment to the effect that the 2016 and 2017 seasons could not be measured solely by on-field performance, largely because those seasons were, by necessity, transformative following on from our 2014 premiership success. Nothing ever stays the same in sport, and many say that the ultimate challenge is not reaching the top, but how one responds when one gets there.

2018, by contrast, was the season when the ship was righted, when the Club regained its competitive edge, returned to profitability & when important strides were taken to shore up its long-term future. Your Board believes that our Club is now well-placed for a new cycle of success, both on and off the field.

Most importantly, our Club delivered a profit of almost \$1.6m in the 2018 year, a result that speaks in volumes of the great work of our senior management team, particularly in the commercial and membership spheres. As our Chief Financial Officer reports in the pages that follow, 2018 saw the Club return to the top of the NRL in terms of financial performance, with revenues exceeding \$30m, in large part due to increased NRL grant revenue (a negotiation in which your Club figured prominently), but also due to increases in sponsorship, gate receipt and merchandise revenues.

Our congratulations and appreciation go to our CEO, Blake Solly, and his entire management team for such wonderful outcomes.

I am sure that I don't need to remind Members that 2018 was also the year when the football became enjoyable to watch again. Our Head Coach, Anthony Seibold, was able to extract the best from our talented squad and this was borne out again and again as the season unfolded. Against that background, we were all, of course, disappointed when Anthony made his decision to depart after only one season as Head Coach, but his replacement, none other than 7-time premiership winner, Wayne Bennett, finds a squad brimming with confidence and talent.

I'm sure that all SSFC Members join with me in welcoming Wayne to the Rabbitohs. Our Board's appreciation also goes out to our General Manager of Football, Shane Richardson, for navigating the Club through the occasionally turbulent waters of head coach negotiations and for delivering such a seamless and splendid outcome.

As I write, the ink is drying on our freshly-signed contracts with the NSW Government for the first tranche of funding towards our Community & High Performance Centre at Heffron Park. As I commented last year, this is the single most important initiative in the Club's history that will not only see the entire Rabbitohs family relocated to a state-of-the-art facility in Maroubra, but also plant the flag of our great Club forever in the heart of our traditional district.

May I take this opportunity to thank my fellow directors of Member Co, each of whom works quietly and diligently for the betterment of our Club. May I also convey to our investors, to Keith McCraw & the Board of Souths Juniors, to our SSFC Board Members and, last but by no means least, to James Patterson & the Board of Souths Cares, our deep gratitude for their ongoing dedication to our Club.

The Rabbitohs family is indeed strong and united.

Finally, and most fittingly, I thank you, the Members, for making us proud to be part of this great Club – it should come as no surprise that, through your unwavering commitment and loyalty, you fortify us each year.

With my very best wishes,

Nicholas Pappas AM

Chairman

100 GRADE GAMES FOR SOUTH SYDNEY 1908-2018

Surname	First Name	Years	1st Grade Games	2nd Grade Games	3rd Grade Games	Total Club Games
SUTTON	John	2002-18	309	10	18	337
COLEMAN	Craig	1980-92	209	46	42	297
FENECH	Mario	1981-90	181	42	25	248
PIGGINS	George	1964-78	112	100	33	245
MERRITT	Nathan	2002-03; 2006-14	218	19	2	239
STEVENS	Gary	1964-76	162	64	3	229
McCARTHY	Bob	1963-75; 1978	211	16	0	227
ANDREWS	Michael	1983-93	182	30	11	223
SAIT SIMMS	Paul Eric	1967-79 1965-75	165 206	43 6	15 6	223 218
CLARK	Jason	2008-18	169	0	47	216
BOYLE	David	1982-91	169	42	3	214
HAMMERTON	Ernie	1947-58	157	46	5	208
HARRINGTON	Ross	1983-91	104	83	20	207
REYNOLDS	Adam	2009-18	158	0	46	204
GRANT	Bob	1966-75	134	61	0	195
SATTLER	John	1963-72	195	0	0	195
RAYNER	Jack	1946-57	194	0	0	194
STEWART	Ken	1974-83	133	47	13	193
LONGBOTTOM	Kevin	1960-71	105	74	12	191
STUART	Luke	2002-11	190	1	0	191
BLAIR	Alf	1917-27; 1929-30	186	4	0	190
LUKE	lssac	2007-15	188	0	0	188
COWIE	Les	1946-58	176	8	1	185
WEARING NEVILLE	Benny (Senior)	1920-33	172	13	0	185
	Darryl Alan	1984-89; 1991	52 42	88 107	41 31	181 180
HEILER TYRRELL	David	1962-72 2008-17	155	0	23	178
LEE	Denis	1961-72	30	124	22	176
TRINDALL	Darrell	1990-99	133	37	6	176
PURCELL	Bernie	1949-52; 1954-60	173	2	0	175
McMILLAN	Bob	1970-80	51	96	26	173
MAROON	Darren	1986-92; 1994; 1997	58	76	37	171
DONOGHUE	Dennis (Senior)	1947-57	166	4	0	170
TAIT	Jim	1924-36	17	137	14	168
O'NEILL	John	1965-71; 1975-76	150	14	0	164
BURGESS	Sam	2010-14; 2016-18	163	0	0	163
HALLETT	Howard (Senior)	1909-24	158	0	0	158
CHURCHILL	Clive	1947-58	157	0	0	157
MURDOCH	Don	1948-56	45	94	17	156
FA'ALOGO	David Jeff	2003-09	142 52	13 58	0 45	155 155
WITHERS COOTE	Ron	1969-76 1963-71	148	5	1	154
NILSON	Norm	1948-56	23	127	4	154
RAMPLING	Tony	1981-86; 1989	90	58	6	154
WATSON	Dave	1921-31	90	63	0	153
DAVIDSON	Les	1983-90	103	32	17	152
TUNKS	Peter	1977-83	96	41	15	152
HINSON	Eddie	1932-40; 1942-43	92	40	19	151
WALTERS	Elwyn	1966-73	128	21	2	151
BILES	Lester	1982-88	53	68	27	148
BRANIGHAN	Arthur	1962-71	90	44	14	148
MURRAY	Brian	1953-61	40	105	3	148
BURGESS	George	2011-18 1986-92	136 27	0 71	11 48	147
O'DEA GARLICK	Steve Sean	1988-93; 1998-99	92	22	31	146 145
INGLIS	Greg	2011-18	144	0	0	144
RICHARDS	Jim	1949-57	75	40	29	144
FLOCKTON	Allan	1953-61	29	65	48	142
LAWRENCE	Jack (Senior)	1918-28	91	51	0	142
McCARTHY	Darren	1982-86; 1990-91	53	74	15	142
McPHERSON	Shannan	2004-11	93	12	37	142
CHISHOLM	Wayne	1985-91	116	21	4	141
EDWARDS	Keith	1968-73; 1975	84	30	27	141
CLEARY	Michael	1962-70	139	1	0	140
MANUOKAFOA	Manase	2002-08	71	33	36	140
MELLOR	Paul	1991-96; 2006-07	101	23	16	140
COLEMAN	John Mark	1962-69	11 86	79 39	48 12	138 137
ELLISON LITTLE	Mark Steve	1983-84; 1987-90 1972-78	86 57	39 45	35	137 137
GIBBS	Nathan	1972-76	73	50	11	134
KILHAM	George	1934-41; 1943	108	20	6	134
ASOTASI	Roy	2007-13	133	0	0	133
WALSH	Jack	1936-44	110	13	10	133
			-			



SATTERY Toy	Surname	First Name	Years	1st Grade Games	2nd Grade Games	3rd Grade Games	Total Club Games
JAMES	SI ATTERY	Trov	1991-99	48	56	28	132
LAWHENDE Ve	-	,			7.7		
### STATIONS Wayers 1061-90 16 0.0 2.0 131 132 130 100							
FIFT Com 1900 1900 77							
		· ·					
Mart		_					
BROCK No. 1948.87.1497.50.1902.253 77 43 7 127			The state of the s				
DJUIRA Beroke 1988-86, 1988-86, 1988-87, 107 0 20 127							
Johnston Ask							
MASCINA Pay			· ·				
THOMPSON Manos							
GEDDES Soott Paul 1986-91 Paul		•					
ROBERTS Paul 1986-91 69 577 0 126							
WHIGHT Gary 1975-81 67							
CORMAN Rod 1963 90 10 48 66 124							
MAMPION Rad		*					
CUIN NAN I Decar 1923-310 99 26 0 124 TALANDA Fetuli 2005 12 95 16 13 124 WALL Brisin 1972-78 28 55 41 124 BOSS Mark 1986-83 1986-97 50 70 2 122 BOSS Mark 1986-83 1986-97 50 70 2 122 BOSS Mark 1951-67 62 51 8 122 FALLA Mack 1951-67 62 51 8 122 FALLA Mack 1951-67 62 51 8 122 FALLA Mack 1951-67 62 51 18 121 FALLADIA Devision 1958-73 121 0 0 121 FYANDS Greg 1980-83 32 70 18 120 MACKEY Greg 1980-83 32 70 18							
TALANDA Fetul 2005-12 95 16 13 124 WALL Brian 1972-78 28 66 44 124 HOSS Brett 1984-88 48 47 977 172 172 172 172 172 172 172 173 17							
MALL Brian 1972-78 28 56 41 124 124 124 125	•						
BOSS							
FOSS							
FREMER FALLA Mick 1961-67 FALLA Mick 1961-67 FARBELL Dylan 2008-13 70 0 51 FARBELL Dylan 2008-13 FARBEL Dylan 2008-13 FARBEL PITTARIO Dennis 1968-73 121 0 0 0 121 FARBEL FARB							
FAILA Mick 1961-67 62 51 8 121 FARRELL Dylun 200813 70 0 51 121 MANICHULAS Paul 1994-99,2002 34 52 35 121 FITTARD Dennis 1968-73 121 0 0 0 121 EVANS Greg 1881-86 17 48 55 120 MARCKEY Greg 1988-83 32 70 18 120 NELSON Fred 1954-61 82 28 10 120 MARCKEY Greg 1989-83 37 77 5 119 FENNELL Chas 1924-34 37 77 5 119 FENNELL Chas 1954-34 37 77 5 119 FENNELL Chas 1954-34 37 77 5 119 FENNELL Bichie 1957-67 93 13 13 13 119 MOSFS Bob 1965-70 95 24 0 119 MOSFS Bob 1965-70 95 13 13 13 13 119 MOSFS Bob 1965-70 95 13 13 13 13 119 MOSFS Bob 1965-70 95 13 13 13 13 119 MOSFS Bob 1965-70 95 24 0 119 MOSFS Bob 1965-70 95 13 13 13 13 119 MOSFS Bob 1965-70 95 13 118 LOWE Ben 200815 117 0 0 117 MORIGARD Greg 1967-72 20 79 18 117 PORLIE Michael 1965-87 88 28 1 117 PORLIE Michael 1968-87 88 28 1 117 PORLIE Michael 1968-87 88 28 1 117 PORLIE Michael 1968-87 88 28 1 117 PORLIE MICHAEL MI							
FARRELL Dylan 2008-13 70 0 51 121							
MeMICHOLAIS Paul 1994-99, 2002 34 52 35 121							
PITTARD PITTARD POWNS Creg 1981-86 177 488 555 120 MACKEY Greg 1990-83 32 70 18 120 NACKEY Greg 1990-83 32 10 10 120 NACKESS Thomas 2013-18 119 0 0 0 0 119 FEANCIS Michael 1993-99 6 56 56 56 56 27 119 NOSES Bob 1996-70 95 24 0 0 119 POWELL Richie 1967-67 93 13 13 13 119 SOUADRITO Joe 1978-83 53 49 17 17 119 NOGGARD JOE 1908-35, 1937-38 80 0 25 13 118 117 NOGGARD Creg 1967-72 20 79 18 117 NOGGARD Creg 1967-73 1978-79 51 58 7 116 McDUEEN Chris 2009-15 116 0 0 0 116 MCOUEEN Chris 2009-15 116 0 0 0 116 MCOUEEN Chris 2009-15 116 0 0 0 116 NOSCZOT Ziggy 1980-84 116 0 0 0 116 NISZCZOT Daren 1988-93 44 67 0 111 NISZCAOT Daren 1988-93 44 67 0 0 111 NORO CRONNOR Frank 1997-93:77 7 7 7 7 7 7 83 0 0 0 110 NORO Garth 1995-98; 2003-05 22 34 53 109 100 107 110 NORO Garth 1995-99; 2003-05 22 34 53 109 100 107 110 NORO Garth 1997-98; 1985 86 11 10 10 10 10 10 10 10 10 10 10 10 10							
EVANS Greg 1981-86 177 48 55 120 NELSON Fred 1986-81 32 70 18 120 NELSON Fred 1986-81 82 28 10 120 NELSON Fred 1986-81 82 28 10 120 DELGESS Thomas 2013-18 119 0 0 0 119 FENNELL Chas 1924-34 37 77 75 5 119 FENNELL Chas 1924-34 37 77 75 5 119 FENNELL Show 1995-96 56 6 36 27 119 MCRES Bob 1965-70 95 24 0 119 MCRES Bob 1965-70 95 24 0 119 MCRES Bob 1987-83 53 13 13 13 119 SQLADRITO Joe 1978-83 53 49 17 119 MULLIAMS Percy 1020-35-1037-39 80 0 25 13 118 LOWE Ben 2088-15 117 0 0 0 117 POSLIE Mchael 1983-87 88 28 19 117 POSLIE Mchael 1983-87 88 28 11 117 POSLIE Mchael 1983-87 88 28 11 117 POSLIE Mchael 1983-87 18 8 116 0 0 0 116 FELSCH Fred 1995-44 116 0 0 0 116 MCOLEEN Chris 2091-18 116 0 0 0 116 MCOLEEN Grant 1997-81 116 0 0 0 116 MCOLEEN Grant 1998-83 116 0 0 0 116 MCOLEEN Grant 1998-84 116 0 0 0 116 MCOLEEN Grant 1998-84 116 0 0 0 116 MCOLEEN Grant 1998-83 110 1 1 0 0 117 NEZZOT Zigny 1988-83 110 1 1 0 111 MORR Ian 1952-38 110 1 1 0 111 MORR Ian 1952-38 110 1 1 0 111 CHAMPION Beau 2004-10, 2013-14 80 0 5 25 110 MCOLEEN Grant 1988-93 44 6 77 0 0 111 THANKER CALLES SANCE 1998-99 10 10 110 MCOLEEN GRANT 1998-99 11 1995-99 10 10 110 MCOLEEN GRANT 1998-99 11 1995-99 11			The state of the s				
MACKEY Greg 1980-83 32 70 18 120							
Net SON		-					
BURGESS Thomas 2013-18 119 0 0 0 119		-					
FENNELL Chas 1924-34 37 77 5 119 FEARNICIS Michael 1933-98 56 36 36 27 119 MOSES Bob 1965-70 95 24 0 119 MOSES Bob 1965-70 95 24 0 119 SQUADRITO Joe 1978-83 53 49 17 119 SQUADRITO Joe 1978-83 53 49 17 119 SQUADRITO Joe 1978-83 53 49 17 119 MILLIAMS Percy 1929-95.1937-38 80 25 13 118 LOWE Ben 2008-15 117 0 0 0 117 NOBGRAPD Greg 1967-72 20 79 18 117 NOBGRAPD Greg 1967-72 20 79 18 117 BAMPTON Darrell 1996-78.1978-79 51 58 7 116 FELSCH Fred 1936-44 116 0 0 0 116 McQUEEN Chris 2009-15 116 0 0 0 116 McQUEEN Chris 2009-15 116 0 0 0 116 NISZCZOT Zigby 1980-84 115 0 0 0 115 SREEN Jim 1977-81 16 90 0 115 SREEN Jim 1977-81 16 90 0 115 SCHOTT Darren 1988-93 44 67 0 111 MOIR Ian 1952-58 110 1 0 1 0 111 CHAMPION Beau 2004-10: 2013-14 80 5 25 110 RIGHTON Alea 1925-32 77 33 0 111 CHAMPION Beau 2004-10: 2013-14 80 5 22 34 53 109 KOSTA SWAH 1968-73 17 0 9 26 6 111 CHAMPION Beau 2004-10: 2013-14 80 5 25 110 RIGHTON Alan 1925-32 77 33 0 110 RIGHTON Alan 1959-88: 2003-05 22 34 53 109 KOSTA SWAH 1968-73 17 0 9 10 17 108 ROBINSON Reg 1966-81 1966-71 0 17 108 ROBINSON Reg 1966-81 1966-71 0 17 108 ROBINSON Reg 1966-81 1966-71 0 17 108 ROBINSON Reg 1966-81 1967-72: 1975 84 23 0 107 LEWIS Eric 1927-99 1939-34 55 27 108 LEWIS Eric 1927-99 1939-34 54 23 0 107 LISLE Jimmy 1962-69 100 6 0 106 RAMBILY GRAY 1979-83 1985 86 111 CHAMPION Reg 1966-81 1966-71 0 36 72 108 RAMBILY GRAY 1979-83 1985 86 111 CHAMPION Reg 1966-70 28 72 8 108 RAMBILY GRAY 1979-83 1985 86 111 CHAMPION Reg 1966-70 28 72 8 108 RAMBILY GRAY 1979-83 1985 86 111 CHAMPION Reg 1966-70 28 72 8 108 RAMBILY GRAY 1979-83 1985 86 110 0 107 ROBRAN BAB 1967-71 155 27 2 3 108 RAMBILY GRAY 1979-83 1985 86 110 0 107 ROBRAN BAB 1967-71 1975 84 23 0 107 ROBRAN BAB 1967-71 1979-34 104 0 0 0 102 RAMBILL Shane 1979-83 1985 9 10 0 0 0 0 102 RAMBILL Shane 1979-83 1985 9 15 4 114 ROBRAN BAB 1979-83 1985 9 10 0 0 0 0 100 RERNICK John 1978-82 1985 9 15 4 114 ROBRAN BAB 1979-83 1985 10 0 0 0 0							
FRANCIS Michael 1993/98 56 36 27 119 MOSES 86b 1965-70 95 24 0 119 POWEL Richie 1967-67 33 13 13 119 SQUADRITO Joe 1978/83 53 40 117 1119 MILLIAMS Percy 1979-35, 1937-38 80 25 13 118 LOWE Ben 2008-16 117 0 0 117 MILLIAMS Percy 1979-35, 1937-38 80 25 13 118 MILLIAMS Percy 1979-35, 1937-38 80 25 13 MILLIAMS Percy 1979-38 88 28 1 117 POBJE Michael 1983/87 88 28 1 117 POBJE Michael 1983/87 51 58 7 116 PERCY Pred 1936-44 116 0 0 0 116 MILLIAMS Percy 1979-38 16 0 0 0 116 MILLIAMS Percy 1979-38 16 0 0 0 116 MILLIAMS PERCY 1979-38 16 0 0 0 115 MILLIAMS PERCY 1979-38 16 0 0 0 115 MILLIAMS PERCY 1979-38 16 0 0 0 115 MILLIAMS PERCY 1979-38 170 170 170 MILLIAMS 1979-38 170 17							
MOSES Bob 1965-70 95 24 0 119							
POWELL Richle 1057-67 9.3 13 13 119							
SOLADRITO Joe 1078-83 53 49 17 119 119 119 118 117 119 118 117 119 118 117 119 118 117 119 118 117 118 117 118 118 117 119 118 117 118 117 118 117 118 117 117 118 117 117 118 117 117 118 117 117 118 117 117 118 117 117 118 117 117 118 117 117 118 117 117 118 117 117 118 117 118 117 117 118 117 118 117 117 118 117 118 117 118 117 118 117 118 118 117 118 118 117 118 118 118 117 118							
WILLIAMS							
Description	· ·						
NOBCARD Oreg 1967-72 20 79 18 117		1					
POBLIE Michael 1983-87 88 28 1 117 117 117 117 117 118 117 117 118 117 117 118 118 117 118							
BAMPTON Darrell 1969-73: 1978-79 51 58 7 116							
FELSCH							
MOQUEN Chris 2009-15				1			
JONES Grant 1977-81 16 90 9 115 NISZCZOT Ziggy 1980-84 115 0 0 0 115 BREEN Jim 1917-181, 1921-30 25 88 1 114 MOIR Ian 1952-58 110 1 0 111 O'CONNOR Frank 1927-37 79 26 6 6 111 SCHOTT Darren 1988-93 44 67 0 111 TURNER Kyle 2011-18 75 0 36 111 TURNER Kyle 2011-18 75 0 36 111 TURNER Kyle 2011-18 75 0 36 111 THANDION Beau 2004-10,2013-14 80 5 25 110 RIGHTON Alan 1925-32 77 33 0 110 WOOD Garth 1995-98,2003-05 22 2 34 53 109 KOSTA Savah 1968-73 117 62 29 108 LEWIS Eric 1927-29,1932-37 81 8 19 108 PETTYPOURNE Edward 2007-12 91 0 17 108 ROBINSON Reg 1960-63,1969-71 0 36 72 108 ROBINSON Reg 1960-63,1969-71 0 36 72 108 SCOTT Alan 1959-60,1966-70 28 72 8 108 HAMBLY Gary 1979-83,1985 86 11 10 107 HONAN Bob 1967-72,1975 84 23 0 107 LISLE Jimmy 1962-69 100 6 0 106 BRANICHAN Ray 1967-71 55 27 23 105 MURPHY Pat 1912-96 54 51 0 104 BRANICHAN Ray 1967-71 55 27 23 105 MURPHY Pat 1912-96 54 51 0 0 104 SPILLANE Albert 1924,1926-7,1929-34 54 32 17 103 BUTLER Arthur 1908-15 102 0 0 0 102 RIGON Shane 2002-07 100 2 0 0 102 RIGON Shane 1979-83,1987 49 28 24 101 WEIKES Craig 1988-89 10 58 34 102 RIGON Charlie 1979-83,1987 49 28 24 101 WRIGHT Brian 1952,195-62 31 53 16 100 GIBSON Charlie 1979-83,1987 49 28 24 101 WRIGHT Brian 1952,195-62 31 53 16 100 GIBSON Charlie 1979-83,1987 49 28 24 101 WRIGHT Brian 1952,195-62 31 53 16 100 GIBSON Charlie 1979-93,1987 49 28 24 101 WRIGHT Brian 1952,195-62 31 53 16 100 GIBSON Charlie 1979-							
NISCZOT							
BREEN Jim 1917-18; 1921-30 25 88 1 114 MOIR Ian 1952-58 110 1 0 1111 OCONNOR Frank 1927-37 79 26 6 1111 OCONNOR Frank 1988-93 44 67 0 1111 OCONNOR Frank 1988-93 44 67 0 36 1111 OCONNOR Frank 1988-93 44 67 0 36 1111 OCONNOR Frank 1989-92 77 33 0 110 OCONNOR 110 OCONNOR 1995-92 00 110 OCONNOR 1995-92 00 0 110 OCONNOR 1995-92 00 00 00 00 00 00 00						1	
MOIR Ian 1952-58 110 1 0 111 O'CONNOR Frank 1927-37 79 26 6 6 111 SCHOTT Darren 1988-93 44 67 0 111 TURNER Kyle 2011-18 75 0 36 111 CHAMPION Beau 2004-10,2013-14 80 5 25 110 RIGHTON Alan 1925-32 77 33 0 110 WOOD Garth 1995-98; 2003-05 22 34 53 109 KOSTA Savah 1968-73 17 62 29 108 LEWIS Eric 1927-29,1932-37 81 8 19 108 PETTYBOURNE Edward 2007-12 91 0 17 108 ROBINSON Reg 1960-63; 1969-71 0 36 72 108 SCOTT Alan 1959-60; 1966-70 28							
O'CONNOR Frank 1927-37 79 26 6 111 SCHOTT Darren 1988-93 44 67 0 111 TURNER Kyle 2011-18 75 0 36 111 CHAMPION Beau 2004-10; 2013-14 80 5 25 110 RIGHTON Alan 1925-32 77 33 0 110 WOOD Garth 1995-98; 2003-05 22 34 53 109 KOSTA Savah 1968-73 17 62 29 108 LEWIS Eric 1927-29; 1932-37 81 8 19 108 PETTYBOURNE Edward 2007-12 91 0 17 108 ROBINSON Reg 1960-63; 1969-71 0 36 72 108 SCOTT Alan 1959-60; 1966-70 28 72 8 108 HAMBLY Gary 1979-83; 1985 86							
SCHOTT Darren 1988-93			1927-37				
TURNER Kyle 2011-18 75 0 36 111 CHAMPION Beau 2004-10; 2013-14 80 5 25 110 RIGHTON Alan 1925-32 77 33 0 1110 WOOD Garth 1995-98; 2003-05 22 34 53 109 KOSTA Savah 1968-73 17 62 29 108 LEWIS Eric 1927-29; 1932-37 81 8 19 108 PETTYBOURNE Edward 2007-12 91 0 17 108 ROBINSON Reg 1960-63; 1966-71 0 36 72 108 SCOTT Alan 1959-60; 1966-70 28 72 8 108 HAMBLY Gary 1979-83; 1985 86 11 10 107 HONAN Bob 1967-72; 1975 84 23 20 107 LISLE Jimmy 1962-69 100	SCHOTT	Darren	1988-93	44	67	0	
RIGHTON Alan 1925-32 77 33 0 110	TURNER	Kyle	2011-18	75	0	36	111
RIGHTON Alan 1925-32 77 33 0 110	CHAMPION	Beau	2004-10; 2013-14	80	5	25	110
KOSTA Savah 1968-73 17 62 29 108 LEWIS Eric 1927-29; 1932-37 81 8 19 108 PETTYBOURNE Edward 2007-12 91 0 17 108 ROBINSON Reg 1960-63; 1969-71 0 36 72 108 SCOTT Alan 1959-60; 1966-70 28 72 8 108 HAMBLY Gary 1979-83; 1985 86 11 10 107 HONAN Bob 1967-72; 1975 84 23 0 107 LLYONS Graham 1987-91 64 23 20 107 LISLE Jimmy 1962-69 100 6 0 106 BRANIGHAN Ray 1967-71 55 27 23 105 MURPHY Pat 1919-26 54 51 0 105 HORDER Harold 1912-19; 1924 104 0 </td <td>RIGHTON</td> <td>Alan</td> <td>1925-32</td> <td>77</td> <td>33</td> <td>0</td> <td>110</td>	RIGHTON	Alan	1925-32	77	33	0	110
LEWIS Eric 1927-29; 1932-37 81 8 19 108 PETTYBOURNE Edward 2007-12 91 0 17 108 ROBINSON Reg 1960-63; 1969-71 0 36 72 108 SCOTT Alan 1959-60; 1966-70 28 72 8 108 HAMBLY Gary 1979-83; 1985 86 11 10 107 HONAN Bob 1967-72; 1975 84 23 0 107 LYONS Graham 1987-91 64 23 20 107 LYONS Graham 1987-91 100 6 0 106 BRANIGHAN Ray 1967-71 55 27	WOOD	Garth	1995-98; 2003-05	22	34	53	109
LEWIS Eric 1927-29; 1932-37 81 8 19 108 PETTYBOURNE Edward 2007-12 91 0 17 108 ROBINSON Reg 1960-63; 1969-71 0 36 72 108 SCOTT Alan 1959-60; 1966-70 28 72 8 108 HAMBLY Gary 1979-83; 1985 86 11 10 107 HONAN Bob 1967-72; 1975 84 23 0 107 LYONS Graham 1987-91 64 23 20 107 LYONS Graham 1987-91 100 6 0 106 BRANIGHAN Ray 1967-71 55 27	KOSTA	Savah	1968-73	17	62	29	108
ROBINSON Reg 1960-63; 1969-71 0 36 72 108 SCOTT Alan 1959-60; 1966-70 28 72 8 108 HAMBLY Gary 1979-83; 1985 86 11 10 107 HONAN Bob 1967-72; 1975 84 23 0 107 LYONS Graham 1987-91 64 23 20 107 LISLE Jimmy 1962-69 100 6 0 106 BRANIGHAN Ray 1967-71 55 27 23 105 MURPHY Pat 1919-26 54 51 0 105 HORDER Harold 1912-19; 1924 104 0 0 104 SPILLANE Albert 1924; 1926-27; 1929-34 54 32 17 103 BUTLER Arthur 1908-15 102 0 0 102 LAWRENCE Steve 1964-69 0 <	LEWIS	Eric	1927-29; 1932-37	81	8	19	108
SCOTT Alan 1959-60; 1966-70 28 72 8 108 HAMBLY Gary 1979-83; 1985 86 11 10 107 HONAN Bob 1967-72; 1975 84 23 0 107 LYONS Graham 1987-91 64 23 20 107 LYONS Graham 1987-91 64 23 20 107 LISLE Jimmy 1962-69 100 6 0 106 BRANIGHAN Ray 1967-71 55 27 23 105 MURPHY Pat 1919-26 54 51 0 105 HORDER Harold 1912-19; 1924 104 0 0 104 SPILLANE Albert 1924; 1926-27; 1929-34 54 32 17 103 BUTLER Arthur 1908-15 102 0 0 102 RIGON Shane 2002-07 100 2	PETTYBOURNE	Edward	2007-12	91	0	17	108
HAMBLY Gary 1979-83; 1985 86 11 10 107 HONAN Bob 1967-72; 1975 84 23 0 107 LYONS Graham 1987-91 64 23 20 107 LISLE Jimmy 1962-69 100 6 0 106 BRANIGHAN Ray 1967-71 55 27 23 105 MURPHY Pat 1919-26 54 51 0 105 HORDER Harold 1912-19; 1924 104 0 0 105 HORDER Harold 1912-19; 1924 104 0 0 104 SPILLANE Albert 1924; 1926-27; 1929-34 54 32 17 103 BUTLER Arthur 1908-15 102 0 0 102 LAWRENCE Steve 1964-69 0 35 67 102 RIGON Shane 2002-07 100 2 <td>ROBINSON</td> <td>Reg</td> <td>1960-63; 1969-71</td> <td>0</td> <td>36</td> <td>72</td> <td>108</td>	ROBINSON	Reg	1960-63; 1969-71	0	36	72	108
HONAN Bob 1967-72; 1975 84 23 0 107 LYONS Graham 1987-91 64 23 20 107 LISLE Jimmy 1962-69 100 6 0 106 BRANIGHAN Ray 1967-71 55 27 23 105 MURPHY Pat 1919-26 54 51 0 105 HORDER Harold 1912-19; 1924 104 0 0 105 HORDER Halord 1924; 1926-27; 1929-34 54 32 17 103 BUTLER Albert 1924; 1926-27; 1929-34 54 32 17 103 BUTLER Arthur 1908-15 102 0 0 102 LAWRENCE Steve 1964-69 0 35 67 102 RIGON Shane 2002-07 100 2 0 102 WEIKES Craig 1985-89 10 58 </td <td>SCOTT</td> <td>Alan</td> <td>1959-60; 1966-70</td> <td>28</td> <td>72</td> <td>8</td> <td>108</td>	SCOTT	Alan	1959-60; 1966-70	28	72	8	108
LYONS Graham 1987-91 64 23 20 107 LISLE Jimmy 1962-69 100 6 0 106 BRANIGHAN Ray 1967-71 55 27 23 105 MURPHY Pat 1919-26 54 51 0 105 HORDER Harold 1912-19; 1924 104 0 0 105 HORDER Harold 1912-19; 1924 104 0 0 104 SPILLANE Albert 1924; 1926-27; 1929-34 54 32 17 103 BUTLER Arthur 1908-15 102 0 0 102 LAWRENCE Steve 1964-69 0 35 67 102 RIGON Shane 2002-07 100 2 0 102 WEEKES Craig 1985-89 10 58 34 102 ARNEILL Shane 1979-83; 1987 49 28	HAMBLY	Gary	1979-83; 1985	86		10	107
LISLE Jimmy 1962-69 100 6 0 106 BRANIGHAN Ray 1967-71 55 27 23 105 MURPHY Pat 1919-26 54 51 0 105 HORDER Harold 1912-19; 1924 104 0 0 0 104 SPILLANE Albert 1924; 1926-27; 1929-34 54 32 17 103 BUTLER Arthur 1908-15 102 0 0 102 LAWRENCE Steve 1964-69 0 35 67 102 RIGON Shane 2002-07 100 2 0 102 WEEKES Craig 1985-89 10 58 34 102 ARNEILL Shane 1979-83; 1987 49 28 24 101 WIGHT Brian 1952; 1954-59 15 41 45 101 BUTLER Harry 1908-15 100	HONAN	Bob	1967-72; 1975	84	23	0	107
BRANIGHAN Ray 1967-71 55 27 23 105 MURPHY Pat 1919-26 54 51 0 105 HORDER Harold 1912-19; 1924 104 0 0 104 SPILLANE Albert 1924; 1926-27; 1929-34 54 32 17 103 BUTLER Arthur 1908-15 102 0 0 102 LAWRENCE Steve 1964-69 0 35 67 102 RIGON Shane 2002-07 100 2 0 102 WEEKES Craig 1985-89 10 58 34 102 ARNEILL Shane 1979-83; 1987 49 28 24 101 WRIGHT Brian 1952; 1954-59 15 41 45 101 BUTLER Harry 1908-15 100 0 0 100 GIBSON Charlie 1957-62 31 53 </td <td>LYONS</td> <td>Graham</td> <td>1987-91</td> <td>64</td> <td>23</td> <td>20</td> <td>107</td>	LYONS	Graham	1987-91	64	23	20	107
MURPHY Pat 1919-26 54 51 0 105 HORDER Harold 1912-19; 1924 104 0 0 104 SPILLANE Albert 1924; 1926-27; 1929-34 54 32 17 103 BUTLER Arthur 1908-15 102 0 0 102 LAWRENCE Steve 1964-69 0 35 67 102 RIGON Shane 2002-07 100 2 0 102 WEEKES Craig 1985-89 10 58 34 102 ARNEILL Shane 1979-83; 1987 49 28 24 101 WRIGHT Brian 1952; 1954-59 15 41 45 101 BUTLER Harry 1908-15 100 0 0 100 GIBSON Charlie 1957-62 31 53 16 100 KERWICK John 1914-22 100 0 <td>LISLE</td> <td>Jimmy</td> <td>1962-69</td> <td></td> <td></td> <td>0</td> <td>106</td>	LISLE	Jimmy	1962-69			0	106
HORDER Harold 1912-19; 1924 104 0 0 104 SPILLANE Albert 1924; 1926-27; 1929-34 54 32 17 103 BUTLER Arthur 1908-15 102 0 0 102 LAWRENCE Steve 1964-69 0 35 67 102 RIGON Shane 2002-07 100 2 0 102 WEEKES Craig 1985-89 10 58 34 102 ARNEILL Shane 1979-83; 1987 49 28 24 101 WRIGHT Brian 1952; 1954-59 15 41 45 101 BUTLER Harry 1908-15 100 0 0 100 GIBSON Charlie 1957-62 31 53 16 100 KERWICK John 1914-22 100 0 0 0 100 PEATS Nathan 2009-13 54 </td <td>BRANIGHAN</td> <td>Ray</td> <td></td> <td></td> <td>27</td> <td>23</td> <td></td>	BRANIGHAN	Ray			27	23	
SPILLANE Albert 1924; 1926-27; 1929-34 54 32 17 103 BUTLER Arthur 1908-15 102 0 0 102 LAWRENCE Steve 1964-69 0 35 67 102 RIGON Shane 2002-07 100 2 0 102 WEEKES Craig 1985-89 10 58 34 102 ARNEILL Shane 1979-83; 1987 49 28 24 101 WRIGHT Brian 1952; 1954-59 15 41 45 101 BUTLER Harry 1908-15 100 0 0 100 GIBSON Charlie 1957-62 31 53 16 100 KERWICK John 1914-22 100 0 0 0 100 PEATS Nathan 2009-13 54 0 46 100	MURPHY	Pat	1919-26	54	51	0	105
BUTLER Arthur 1908-15 102 0 0 102 LAWRENCE Steve 1964-69 0 35 67 102 RIGON Shane 2002-07 100 2 0 102 WEEKES Craig 1985-89 10 58 34 102 ARNEILL Shane 1979-83; 1987 49 28 24 101 WRIGHT Brian 1952; 1954-59 15 41 45 101 BUTLER Harry 1908-15 100 0 0 100 GIBSON Charlie 1957-62 31 53 16 100 KERWICK John 1914-22 100 0 0 0 100 PEATS Nathan 2009-13 54 0 46 100							
LAWRENCE Steve 1964-69 0 35 67 102 RIGON Shane 2002-07 100 2 0 102 WEEKES Craig 1985-89 10 58 34 102 ARNEILL Shane 1979-83; 1987 49 28 24 101 WRIGHT Brian 1952; 1954-59 15 41 45 101 BUTLER Harry 1908-15 100 0 0 100 GIBSON Charlie 1957-62 31 53 16 100 KERWICK John 1914-22 100 0 0 0 100 PEATS Nathan 2009-13 54 0 46 100							
RIGON Shane 2002-07 100 2 0 102 WEEKES Craig 1985-89 10 58 34 102 ARNEILL Shane 1979-83; 1987 49 28 24 101 WRIGHT Brian 1952; 1954-59 15 41 45 101 BUTLER Harry 1908-15 100 0 0 100 GIBSON Charlie 1957-62 31 53 16 100 KERWICK John 1914-22 100 0 0 0 100 PEATS Nathan 2009-13 54 0 46 100							
WEEKES Craig 1985-89 10 58 34 102 ARNEILL Shane 1979-83; 1987 49 28 24 101 WRIGHT Brian 1952; 1954-59 15 41 45 101 BUTLER Harry 1908-15 100 0 0 100 GIBSON Charlie 1957-62 31 53 16 100 KERWICK John 1914-22 100 0 0 100 PEATS Nathan 2009-13 54 0 46 100							
ARNEILL Shane 1979-83; 1987 49 28 24 101 WRIGHT Brian 1952; 1954-59 15 41 45 101 BUTLER Harry 1908-15 100 0 0 100 GIBSON Charlie 1957-62 31 53 16 100 KERWICK John 1914-22 100 0 0 100 PEATS Nathan 2009-13 54 0 46 100							
WRIGHT Brian 1952; 1954-59 15 41 45 101 BUTLER Harry 1908-15 100 0 0 100 GIBSON Charlie 1957-62 31 53 16 100 KERWICK John 1914-22 100 0 0 100 PEATS Nathan 2009-13 54 0 46 100		-					
BUTLER Harry 1908-15 100 0 0 100 GIBSON Charlie 1957-62 31 53 16 100 KERWICK John 1914-22 100 0 0 100 PEATS Nathan 2009-13 54 0 46 100							
GIBSON Charlie 1957-62 31 53 16 100 KERWICK John 1914-22 100 0 0 100 PEATS Nathan 2009-13 54 0 46 100							
KERWICK John 1914-22 100 0 0 100 PEATS Nathan 2009-13 54 0 46 100							
PEATS Nathan 2009-13 54 0 46 100							
THUMAS JOE 1983-87 22 44 34 100							
	THUIVIAS	Joe	1983-87	22	44	34	100

FINANCE REPORT 13TH ANNUAL REPORT

FINANCE REPORT

It is my pleasure to present to Members the 2018 Financial Report.

It is pleasing to report that the improved performance on field in 2018 is reflected in improved financial results for the year ended 31 October 2018 for Member Co. This was also the first year of the new NRL funding agreement for Clubs and also the new Collective Bargaining Agreement with players. The new funding arrangement is beneficial to the Club, and should provide the platform for the Club to continue to be profitable.

Member Co

The Member Co. financial results are described in detail in the Financial Statements.

The Statement of Profit & Loss reports a break even result for the year. Member Co would recognise a share of the football Club's profit, but is protected from any losses. Member Co. will recognise a share of accumulated profits once the football Club is back in to a position where profits have been accumulated. We expect this will occur in the next few years.

The grant back to the Football Club of \$0.347m (2017: \$0.315m) increased slightly on last year, despite overall Club Membership decreasing to 29,205 (2017: 30,528), as Member Co Membership rose slightly to 20,710 (2017: 20,461).


The Statement of Financial Position reports a neutral net asset position, with trade and other receivables and payables representing 2019 subscriptions purchased in advance totalling \$0.549m (2017: \$0.518m). The higher balance represents an increased number of Members renewing before 31 October this year, which is a positive sign for total membership for 2019.

Football Club

As is customary, I also take this opportunity to provide Members with a more detailed overview of the Football Club's Financial Statements.

The Club returned to profitability in 2018 and is confident of remaining profitable into the future. The result is a considerable improvement over the previous two years and only the 2014 Grand Final winning year produced a better financial result.

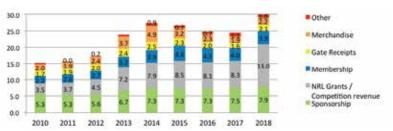
Net Profit after tax \$1.566 Million



The Football Club's revenues totalled \$30.1m in 2018, which was an increase of close to \$6m or 25% over 2017. (see graph below). As mentioned above the new funding deal with NRL dramatically increased revenues, which you can see in the graph below. The new CBA also dramatically increased costs as you will see in that section.

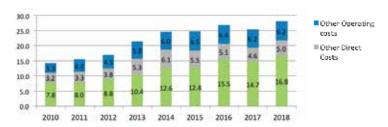
The Club continued its strong performance in sponsorship, and made incremental gains in merchandise and gates from our on field performance. Membership revenues were down on the previous year.

REVENUE \$30.1 Million



As noted above the salary cap for 2018 increased by \$2.4 million over the previous year. Apart from this increase, expenses were in line with the previous year. This is a pleasing result given increases in revenues in areas that result in increased costs including merchandise and gates.

\$28.0 Million



The Club's Statement of Financial Position reports a positive net asset position at year-end of \$3.797m (2017: \$2.230m) and a surplus in working capital of \$3.2m (2017: \$2.0m). The cash reserves at year end were reported at \$5.5m.

Conclusion

The financial outlook for the Club is very positive, with an improved funding deal with NRL and bright on field prospects to go with our strong membership base and commercial partners. We are comfortable the Club will be profitable over the coming years and look forward our move to Heffron Park in a few years' time. Your Club is well positioned financially to succeed over the long term.

Peter Legg Chief Financial Officer SOUTH SYDNEY MEMBERS RUGBY LEAGUE FOOTBALL CLUB LIMITED

DIRECTORS' REPORT

For the year ended 31 October 2018

The directors present their report together with the financial report of South Sydney Members Rugby League Football Club Limited ("the Company") for the financial year ended 31 October 2018 and the auditor's report thereon.

1. DIRECTORS

The directors of the Company at any time during or since the end of the year were:

NAME AND QUALIFICATIONS EXPERIENCE AND SPECIAL RESPONSIBILITIES

ANDREWS, Michael Former South Sydney First Grade Player (167 games), Player from 1983 to 1993 (over 200

grade games), Former Captain First Grade 2 years, Former Club Captain 2 years, Life Member;

Director since 9 March 2014.

HATZISTERGOS, Nikolas Theofilos,

B.Ec, FCA, FCPA CTA

Practising Chartered Accountant since 1982; Chairman, William Buck International Ltd; Managing Director, William Buck NSW; Director, Praxity Management Board Governing Council Member, Praxity (AISL);

Director and Chair of the Audit Committee, Bank of Sydney Ltd;

Director, St. Basil's Homes Limited; Director, Hellenic Club Limited;

Director of South Sydney District Rugby League Football Club Limited (April 2003-June 2006)

and 16 March 2008 to Present; Director since 30 March 2006.

JOHNSON, Gregory James Worked in Banking and Finance for over 30 years

Director and Partner, Apostle Funds Management Member of Australian Institute of Company Directors

Justice of the Peace

Platinum Member and Corporate Partner

Director since 23 February 2017

MARTIN AM, Raymond George

Journalist for over 50 years;

Former Chairman of Fred Hollows Foundation for 10 years; Former 10 years Member of the

Council for Aboriginal Reconciliation;

Patron of Humpty Dumpty Foundation for 25 years; Former Director of the Shane Warne Foundation for 6 years; Chairman of the Australian Indigenous Education Foundation;

Patron Aboriginal Employment Strategy;

Former Director of South Sydney District Rugby League Football Club Limited (April

2007-March 2008);

Director since 13 February 2006.

Life Member.

PAPPAS AM, NICHOLAS GEORGE,

LLB, PhD

A practising solicitor since 1984 and Principal of Nicholas G Pappas & Company, Lawyers;

Chairman, Bank of Sydney Limited;

Governor, Steve Waugh Foundation - Australia;

Chairman of South Sydney District Rugby League Football Club Limited since 26 May 2008,

Former Chairman (April 2003-June 2006), Director since June 2006;

Director since 13 February 2006.

DIRECTOR'S REPORT 13TH ANNUAL REPORT

2. COMPANY SECRETARY

Jim Hatfield (appointed: 28 March 2017) and Peter Legg (appointed: 23 February 2017) each hold the position of the Company Secretary.

3. DIRECTORS' MEETINGS

The number of directors' meetings and number of meetings attended by each of the directors of the Company during the year were:

Direc tor	Board Meetings					
	2018					
	Number of meetings attended	Number of meetings held*				
Nikolas Hatzisterg	os 4	4				
Ray Martin	4	4				
Nicholas Pappas	4	4				
Michael Andrews	4	4				
Greg Johnson	4	4				

^{*} Number of meetings held during the time the director held office during the year

4. PRINCIPAL ACTIVITIES

The principal activities of the Company during the course of the financial year were the administration and management of members' interests in the South Sydney District Rugby League Football Club Limited ("the Football Club").

There were no significant changes in the nature of the activities of the Company during the year.

5. OPERATING AND FINANCIAL REVIEW

The operating result of the Company for the year was a profit of \$nil (2017: \$nil). This result was after deriving \$658,955 (2017: \$651,032) in membership subscription revenue, awarding grants to the Football Club of \$347,278 (2017: \$314,768) and recognising a share of the trading profits/(losses) of the Football Club of \$nil (2017: \$nil).

The operating result before income tax of the Football Club for the year was a profit of \$1,531,354 (2017: \$1,699,627 loss). The Football Club result after income tax was a profit of \$1,566,897 (2017: \$1,082,353 loss).

6. SHORT AND LONG TERM OBJECTIVES AND CURRENT STRATEGY

The Company's objectives and strategies are consistent with, and aligned to, the Football Club's annual budget and its three year business plan (2017-19). The objectives, both short and long term, of this business plan, are to achieve sustained on-field success, ensure financial viability, and be good corporate citizens through the positive actions of the Football Club's related party, Souths Cares PBI Limited.

7. PERFORMANCE MEASUREMENT

The Company's performance measurements are consistent with, and aligned to, the sensitivity analysis of key variables and targets established within the Football Club's annual budget and its business plan. The actual performance of the Football Club's business are measured monthly against these key indicators, and further, on an annual basis through a more rigorous review.

8. MEMBERSHIP

The Company is a company limited by guarantee and without share capital. The number of members as at 31 October 2018 was 20,710 (2017: 20,461).

9. LIABILITY OF MEMBERS ON WINDING-UP

Every Member of the Company undertakes to contribute to the assets of the Company, in the event of the same being wound up while the Member is a member or within one year after the Member ceases to be a member of the Company, for payment of the debts and liabilities of the Company contracted before the Member ceases to be a member of the Company and of the costs, charges and expenses of winding up and for adjustment of rights of the contributors among themselves, such amount as may be required, not exceeding \$4.

10. DIVIDENDS

The Company is a company limited by guarantee and is prevented by its constitution from paying dividends.

11. EVENTS SUBSEQUENT TO REPORTING DATE

There has not arisen in the interval between the end of the financial year and the date of this report any item, transaction or event of a material and unusual nature likely, in the opinion of the directors of the Company to affect significantly the operations of the Company, the results of those operations, or the state of affairs of the Company, in future financial years.

12. LEAD AUDITOR'S INDEPENDENCE DECLARATION

The Lead Auditor's independence declaration is set out on page 13 and forms part of the directors' report for the year ended 31 October 2018.

This report is made with a resolution of the directors:

Nicholas Pappas AM

Chairman

Dated at Sydney this 18th December 2018

Nikolas Hatzistergos Director

LEAD AUDITOR'S INDEPENDENCE DECLARATION UNDER SECTION 307C OF THE CORPORATIONS ACT 2001

To: the directors of South Sydney Members Rugby League Football Club Limited

I declare that, to the best of my knowledge and belief, in relation to the audit for the year ended 31 October 2018 there have been:

- no contraventions of the auditor independence requirements as set out in the Corporations Act 2001 in relation to the audit; and
- no contraventions of any applicable code of professional conduct in relation to the audit.

KPMG



Niraj Singh Partner Sydney 18th December 2018 **STATEMENTS** 13TH ANNUAL REPORT

STATEMENT OF PROFIT OR LOSS AND OTHER COMPREHENSIVE INCOME

For the year ended 31 October 2018

	Note	2018 \$	2017
Revenue from rendering of services		658,955	651,032
Total revenue	_	658,955	651,032
Members' expenses		(289,940)	(286,454)
Other expenses		(21,737)	(49,810)
Earnings before financing costs, depreciation, amortisation, grants and impa	irment	347,278	314,768
Share of profit/(loss) of associate	6	-	-
Grants awarded to related party	10	(347,278)	(314,768)
Profit/loss for the year		<u>-</u>	-
Other comprehensive income			
Other comprehensive income for the period		<u>-</u>	<u>-</u>
Total comprehensive profit/loss for the year			

The statement of Profit or Loss and other comprehensive income is to be read in conjunction with the notes to the financial statements set out on pages 10 to 17.

STATEMENT OF CHANGES IN EQUITY

For the year ended 31 October 2018

Retained Earnings \$	Total Equity \$
-	-
-	-
	-
-	-
-	-
<u>-</u>	-
Retained Earnings \$	Total Equity \$
-	-
-	-
-	-
-	-
-	-
-	-

The statement of changes in equity is to be read in conjunction with the notes to the financial statements set out on pages 10 to 17.

STATEMENT OF FINANCIAL POSITION

As at 31 October 2018

AS at 31 Uctober 2018			
	Note	2018 \$	2017 \$
Assets			
Trade and other receivables	4	549,309	518,127
Total current assets		549,309	518,127
Investments	5		
Total non-current assets			
Total assets		549,309	518,127
Liabilities			
Trade and other payables	7	549,309	518,127
Total current liabilities		549,309	518,127
Total non-current liabilities			
Total liabilities		549,309	518,127
Net assets		<u> </u>	
Members' funds			
Retained earnings		<u> </u>	
Total Members' funds		<u> </u>	

The statement of financial position is to be read in conjunction with the notes to the financial statements set out on pages 10 to 17.

STATEMENT OF CASH FLOWS

For the year ended 31 October 2018

	Note	2018 \$	2017 \$
Cash flows from operating activities			
Cash receipts from customers		-	-
Cash paid to suppliers and employees		_	
Cash generated from operations		-	-
Net cash from operating activities	9	<u> </u>	
Cash flows from investing activities		-	-
Net cash from investing activities			
Cash flows from financing activities		-	-
Net cash from financing activities		<u>-</u>	
Net increase in cash and cash equivalents		-	-
Cash and cash equivalents at beginning of period			
Cash and cash equivalents at 31 October		-	

The statement of cash flows is to be read in conjunction with the notes to the financial statements set out on pages 10 to 17.

NOTES TO THE FINANCIAL STATEMENTS

1. REPORTING ENTITY

The Company is incorporated and domiciled in Australia as a Company limited by guarantee. In accordance with the Constitution of the Company, every member of the Company undertakes to contribute an amount limited to \$4 per member in the event of the winding up of the Company during the time that he or she is a member or within one year thereafter.

The principal activities of the Company during the course of the financial year were the administration and management of members' interests in the South Sydney District Rugby League Football Club Limited ("The Football Club").

2. BASIS OF PREPARATION (a) Statement of compliance

In the opinion of the directors, the Company is not publicly accountable. The financial statements are Tier 2 general purpose financial statements which have been prepared in accordance with Australian Accounting Standards - Reduced Disclosure Requirements adopted by the Australian Accounting Standards Board and the Corporations Act 2001. The financial report of the Company complies with Australian Accounting Standard - Reduced Disclosure Requirements framework. They were authorised for issue by the Board of Directors on 18 December 2018. Details of the Company's accounting policies, including changes during the year, are included in Note 3.

(b) Basis of measurement

The financial statements have been prepared on the historical cost basis.

(c) Functional and presentation currency

The financial report is presented in Australian dollars, which is the Company's functional currency.

(d) Use of estimates and judgements

In preparing these financial statements in conformity with Australian Accounting Standards – Reduced Disclosure Requirements, management has made judgements, estimates and assumptions that affect the application of accounting policies and the reported amounts of assets, liabilities, income and expenses. Actual results may differ from these estimates

Estimates and underlying assumptions are reviewed on an ongoing basis.

Revisions to accounting estimates are recognised prospectively.

3. SIGNIFICANT ACCOUNTING POLICIES (a) Financial instruments

Non-derivative financial instruments Non-derivative financial instruments comprise trade and other receivables and trade and other payables.

Non-derivative financial instruments are recognised initially at fair value plus, for instruments not at fair value through profit or loss, any directly attributable transaction costs, except as described below. Subsequent to initial recognition non-derivative financial instruments are measured as described below. Other non-derivative financial instruments are measured at amortised cost using the effective interest method, less any impairment losses.

Trade and other payables are stated at amounts contracted with suppliers/other parties. Trade payables are non-interest bearing and are normally settled within 30 days.

(b) Investments in associates

Associates are those entities in which the company has significant influence, but not control, over the financial and operating policies. The financial statements includes the company's share of the total recognised gains and losses of associates on an equity accounted basis, from the date that significant influence commences until the date that significant influence ceases. When the company's share of losses exceeds its interest in an associate, the company's carrying amount is reduced to nil and recognition of further losses is discontinued except to the extent that the company has incurred legal or constructive obligations or made payments on behalf of an associate.

(c) Impairment Financial assets

A financial asset is assessed at each reporting date to determine whether there is any objective evidence that it is impaired. A financial asset is considered to be impaired if objective evidence indicates that one or more events have had a negative effect on the estimated

future cash flows of that asset.

An impairment loss in respect of a financial asset measured at amortised cost is calculated as the difference

between its carrying amount, and the

present value of the estimated future

cash flows discounted at the original effective interest rate. An impairment loss in respect of an available-for-sale financial asset is calculated by reference to its fair value.

Individually significant financial assets are tested for impairment on an individual basis. The remaining financial assets are assessed collectively in companys that share similar credit risk characteristics. All impairment losses are recognised through profit or loss. Any cumulative loss in respect of an available for-sale financial asset recognised previously in equity is transferred to profit or loss.

An impairment loss is reversed if the reversal can be related objectively to an event occurring after the impairment loss was recognised. For financial assets measured at amortised cost, the reversal is recognised in profit or loss.

Equity-accounted investees

An impairment loss in respect of an equity-accounted investee is measured by comparing the recoverable amount of the investment with its carrying amount. An impairment loss is recognised in profit or loss, and is reversed if there has been a favourable change in the estimates used to determine the recoverable amount.

(d) Revenue

Revenue from services rendered comprises revenue from member subscriptions and is recognised through profit or loss when the services are provided. No revenue is recognised if there are significant uncertainties regarding recovery of the consideration due, the costs incurred or to be incurred cannot be measured reliably, there is a risk of cancellation of membership or there is continuing management involvement with the goods.

(e) Income tax

The Company is exempt from income tax under Division 50 of the Income Tax Assessment Act (1997).

(f) Goods and services tax

Revenue, expenses and assets are recognised net of the amount of goods and services tax (GST), except where the amount of GST incurred is not recoverable from the taxation authority. In these circumstances, the GST is recognised as part of the cost of acquisition of the asset or as part of the expense.

Receivables and payables are stated with

the amount of GST included. The net amount of GST recoverable from, or payable to, the taxation authority is included as a current asset or liability in the balance sheet.

(g) New standards and interpretations not yet adopted

A number of new standards, amendments to standards and interpretations are effective for annual periods beginning after 1 January 2018, and have not been applied in preparing these financial statements. Those which may be relevant to the Company are set out below. The Company does not plan to adopt these standards early.

AASB 9 Financial Instruments (2016)

AASB 9 (2014), published in December 2016, replaces the existing guidance AASB 139 Financial Instruments: Recognition and Measurement and is effective for annual reporting periods beginning on or after 1 January 2018, with early adoption permitted.

The key changes introduced in AASB 9 (2016) are:

- (i) requirements for impairment of financial assets based on a three-stage 'expected loss' approach:
- (ii) limited amendments to classification and measurement of financial assets to add a third measurement category for debt instruments. The new category of fair value through other comprehensive income is added to the existing categories for debt instruments, i.e. amortised cost and fair value through profit or loss; and
- (iii) amendments to AASB 7 Financial Instruments: Disclosures that significantly expand the disclosures required in relation to credit risk.

The Company is assessing the potential impact on its financial statements resulting from the application of AASB 9 (2016).

AASB 15 Revenue from Contracts with Customers

AASB 15 establishes a comprehensive framework for determining whether, how much and when revenue is recognised. It replaces existing revenue recognition guidance, AASB 111 Construction Contracts, AASB 118 Revenue and AASB 1004 Contributions. AASB 15 is effective from annual reporting periods beginning on or after 1 January 2018, with early adoption permitted.

The Company is assessing the potential impact on its financial statements resulting from the application of AASB 15.

AASB 16 Leases

AASB 16 removes the classification of leases as either operating leases or finance leases – for the lessee - effectively treating all leases as finance leases. Short-term leases (less than 12 months) and leases of low-value assets (such as personal computers) are exempt from the lease accounting requirements. There are also changes in accounting over the life of the lease. In particular, companies will not recognise a front-loaded pattern of expenses for most leases, even when they pay constant rentals. Lessor accounting remains similar to current practice i.e. lessors continue to classify leases as finance and operating leases. AASB 16 is effective from annual reporting periods beginning on or after 1 January 2019, with early adoption permitted for entities that also adopt AASB 15. The Company is assessing the potential impact on its financial statements resulting from the application of AASB 16.

4. TRADE AND OTHER RECEIVABLES	2018 \$	2017 \$
Current		
Trade receivables due from associate	549,309	518,127

5. CURRENT TAX ASSETS AND LIABILITIES

The current tax liability for the Company is Nil. The Company is a not for profit sporting organisation, and as such, it is exempt from Income Tax under Division 50 of the Income Tax Assessment Act (1997).

6. INVESTMENT ACCOUNTED FOR USING THE EQUITY METHOD

Investments in associates

Investments in associates (refer to note 5) are accounted for using the equity method.

The Company has the following investment in associates:

	Principal activities	Country	Reporting Date	Ownership Interest 2018	2018	Date of acquisition
South Sydney District Rugby League Football Club Limited (SSDRLFC)	Propagation and promotion of Rugby League and other strategic interests	Australia	31 October	25%	25%	7 June 2006

The Company's share of loss in its equity accounted associate for the year was \$nil (2017: \$nil loss). The Company has no obligation in relation to accumulated losses.

6. INVESTMENT ACCOUNTED FOR USING THE EQUITY METHOD (continued)

Summary financial information for the associate not adjusted for the ownership held by the Company.

	Revenues and Other income \$	Expenses and Interest \$	Profit before tax \$	Profit after tax \$	Total Assets (100%) \$	Total Liabilities (100%) \$
2018 South Sydney District Rugby League Football Club Limited	29,690,034	(27,801,057)	1,531,534	1,566,896	10,858,049	7,061,447
2017 South Sydney District Rugby League Football Club Limited	23,963,661	(25,277,634)	(1,699,627)	(1,082,353)	10,612,388	8,382,684

The result before depreciation, amortisation, impairments, tax and financing costs of SSDRLFC for the year was a profit of \$1,888,977(2017: Loss \$1,313,973).

	2018 \$	2017 \$
Share of associate loss before income tax Share of income tax expense Share of associates net profit/(loss) accounted for using the equity method	- 	- - -

The Company holds an equity interest in SSDRLFC comprising 1,000,000 ordinary shares (25% interest) and 1 A class Preference Share. The Preference Share has the following rights:

- (a) Other than in respect of any of the matters set out in (b) below, the holder of the Preference Share has no voting rights at any meeting of Members except in respect of any resolution proposing to amend or otherwise adversely affect the rights attaching to the Preference Share.
- (b) At all times while the Company remains a public company limited by guarantee and owns the legal and beneficial interest in the Preference Share, SSDRLFC must not, without the consent of the Company as holder of the Preference Share:
- (i) enter into a merger, joint venture, amalgamation or any similar form of arrangement with any other rugby league club;
- (ii) make any decision to list the share capital of SSDRLFC or a derivative business of SSDRLFC on the official list of a stock exchange; or
 - (iii) change the Football Team's:
 - (A) team colours from Cardinal Red and Myrtle Green (other than where the design incorporates colours other than Cardinal Red and Myrtle Green due to maker's marks or any minor modifications which are in line with other teams and trends);
 - (B) name from "South Sydney District Rugby League Football Club" or "Rabbitohs";
 - (C) rabbit logos (other than any minor modifications

which are in line with other teams and trends);

- (D) home ground to a venue outside the South Sydney District (excluding ANZ Stadium, formerly known as Telstra Stadium); or
- (E) team song ("Glory, Glory to South Sydney").
- (c) The Preference Share entitles the holder to appoint two representatives to serve as Directors of the SSDRLFC board.
- (d) The Preference Share has no right to receive dividends.
- (e) The Preference Share is not transferable.
- (f) The Preference Share must not be purchased pursuant to a selective buy back without the written consent of the holder of the Preference Share.
- (g) No more than one Preference Share may be issued.
- (h) The Preference Share entitles the holder to priority in repayment of the amount of \$1.00 paid up on the Preference Share in priority to all other Shares in SSDRLFC in the event of winding up of SSDRLFC, and thereafter, has no further right to participate in any further assets of SSDRLFC upon its winding up.

Based on the above rights, the Company is deemed to have significant influence over SSDRLFC.

	Year ended 31 October 2018 \$	Year ended 31 October 2017 \$
7. TRADE AND OTHER PAYABLES		
Current		
Income received in advance	549,309	518,127

9. RECONCILIATION OF CASH FLOWS FROM OPERATING ACTIVITIES

Non-cash transaction during the year

The Company does not operate its own bank account. SSDRLFC administered all cash receipts and payments on behalf of the Company. All revenue, expenditure, assets and liabilities recognised in the statement of profit or loss and other comprehensive income and statement of financial position are recognised from non-cash transactions with SSDRLFC.

10. RELATED PARTIES

Amounts paid to key management personnel during the year were as follows:

	2018	2017
	\$	\$
Short-term and long-term employee benefits	 _	<u> </u>

From time to time, key management personnel may purchase goods from the Company. These purchases are on the same terms and conditions as those entered into by other employees, customers or members and are trivial or domestic in nature.

OTHER RELATED PARTY TRANSACTIONS

Associates

During the year, South Sydney District Rugby League Football Club Limited ("the Football Club") provided administrative and back office support to the Company. Direct costs with respect to membership (eg. postage etc) were charged at cost. No charge was levied with respect to the value of time incurred by employees of the Football Club in providing such support, nor was there a 5% uplift to costs incurred by the Football Club in providing the administrative support as permitted under the South Sydney Rabbitohs Co-Operation and Subscription Deed.

The Football Club administered all cash receipts and payments on behalf of the Company. Accordingly no independent cash flows have been recorded by the Company for the current period.

The excess derived for the year ended 31 October 2018 of \$347,278 (2017: \$314,768) was granted to the Football Club in accordance with the terms of the restructure contained in the South Sydney Rabbitohs Co-Operation and Subscription Deed. The excess for the year excludes share of profit/(loss) of associate as the South Sydney Rabbitohs Co-Operation and Subscription Deed notes that the amounts to be granted to the Football Club exclude amounts attributable to dividends received from the Football Club. The share of profits of associate would be realised through the declaration of dividends from the Football Club and thus should be excluded to ensure any future dividends will be beneficially received by the Company.

At the reporting date, an amount of \$549,309 (2017: \$518,127) is receivable from the Football Club with respect to 2019 subscription monies received on the Company's behalf.

11. SUBSEQUENT EVENTS

There have been no events subsequent to balance date which would have a material effect on the Company's financial statements at 31 October 2018.

DIRECTORS' DECLARATION 13TH ANNUAL REPORT

12. COMPANY DETAILS

The Company is incorporated and domiciled in Australia as a company limited by guarantee. In accordance with the Constitution of the Company, every member of the Company undertakes to contribute an amount limited to \$4 per member in the event of the winding up of the Company during the time that he or she is a member or within one year thereafter. At 31 October 2018 there were 20,710 (2017: 20,461) members.

The registered office of the Company is Level 4 / 265 Chalmers Street, Redfern, New South Wales, 2016.

DIRECTORS' DECLARATION

In the opinion of the directors of South Sydney Members Rugby League Football Club Limited ('the Company'):

- (a) the company is not publicly accountable
- (b) the financial statements and notes, set out on pages 6 to 17, are in accordance with the Corporations Act 2001, including:
 - (i) giving a true and fair view of the financial position of the Company as at 31 October 2018 and of its performance, as represented by the results of its operations and its cash flows, for the period ended on that date;
 - (ii) complying with Australian Accounting Standards Reduced Disclosure Requirements and the Corporations Regulations 2001; and
- (c) there are reasonable grounds to believe that the Company will be able to pay its debts as and when they become due and payable.

Dated at Sydney this 18th day of December 2018

Signed in accordance with a resolution of the directors:

Nicholas Pappas AM Chairman Nikolas Hatzistergos Director

INDEPENDENT AUDITOR'S REPORT TO THE MEMBERS OF SOUTH SYDNEY MEMBERS RUGBY LEAGUE FOOTBALL CLUB LIMITED

SOUTH SYDNEY DISTRICT RUGBY LEAGUE FOOTBALL CLUB LIMITED

REPORT ON THE AUDIT OF THE FINANCIAL REPORT

Opinion

We have audited the Financial Report of South Sydney Members Rugby League Football Club Limited (the Company). In our opinion, the accompanying Financial Report of the Company is in accordance with the Corporations Act 2001, including:

- giving a true and fair view of the Company's financial position as at 31 October 2018 and of its financial performance for the year ended on that date; and
- · complying with Australian Accounting Standards Reduced Disclosure Requirements and the Corporations Regulations 2001.

The Financial Report comprises;

- Statement of financial position as at 31 October 2018
- Statement of profit or loss and other comprehensive income, Statement of changes in equity and Statement of cash flows for the year then ended
- Notes including a summary of significant accounting policies
- · Directors' Declaration.

Basis for Opinion

We conducted our audit in accordance with Australian Auditing Standards. We believe that the audit evidence we have obtained is sufficient and appropriate to provide a basis for our opinion. Our responsibilities under those standards are further described in the Auditor's responsibilities for the audit of the Financial Report section of our report.

We are independent of the company in accordance with the Corporations Act 2001 and the ethical requirements of the Accounting Professional and Ethical Standards Board's APES 110 Code of Ethics for Professional Accountants (the Code) that are relevant to our audit of the Financial Report in Australia. We have fulfilled our other ethical responsibilities in accordance with the Code. We confirm that the independence declaration required by the Corporations Act 2001, which has been given to the Directors of South Sydney Members Rugby League Football Club Limited, would be in the same terms if given to the Directors as at the time of this

Auditor's Report.

Other Information

Other information is financial and non-financial information in South Sydney Members Rugby League Football Club Limited's annual reporting which is provided in addition to the Financial Report and the Auditor's Report. The Directors are responsible for the Other Information. The Other Information we obtained prior to the date of this Auditor's Report was the Director's Report. Our opinion on the Financial Report does not cover the Other Information and, accordingly, we do not express an audit opinion or any form of assurance conclusion thereon.

In connection with our audit of the Financial Report, our responsibility is to read the Other Information. In doing so, we consider whether the Other Information is materially inconsistent with the Financial Report or our knowledge obtained in the audit, or otherwise appears to be materially misstated.

We are required to report if we conclude that there is a material misstatement of this Other Information, and based on the work we have performed on the Other Information that we obtained prior to the date of this Auditor's Report we have nothing to report.

Responsibilities of the Directors for the Financial Report

The Directors are responsible for;

- preparing the Financial Report that gives a true and fair view in accordance with Australian Accounting Standards Reduced Disclosure
- Requirements and the Corporations Act 2001
- implementing necessary internal control to enable the preparation of a Financial Report that gives a true and fair view and is free from material misstatement, whether due to fraud or error
- assessing the Company's ability to continue as a going concern and whether the use of the going concern basis of accounting is appropriate. This includes disclosing, as applicable, matters related to going concern and using the going concern basis of accounting unless they either intend to liquidate the Company or to cease operations, or have no realistic alternative but to do so.

Auditor's responsibilities for the audit of the Financial Report

Our objective is;

- to obtain reasonable assurance about whether the Financial Report as a whole is free from material misstatement, whether due to fraud or error; and
- to issue an Auditor's Report that includes our opinion.

Reasonable Assurance is a high level of assurance, but is not a guarantee that an audit conducted in accordance with Australian Auditing Standards will always detect a material misstatement when it exists. Misstatements can arise from fraud or error. They are considered material if, individually or in the aggregate, they could reasonably be expected to influence the economic decisions of users taken on the basis of this Financial Report.

A further description of our responsibilities for the audit of the Financial Report is located at the Auditing and Assurance Standards Board website at: http://www.auasb.gov.au/auditors_responsibilities/ar4.pdf. This description forms part of our Auditor's Report.

KPMG



Niraj Singh Partner Sydney 14 December 2017



CO-MAJOR PARTNERS

Crown Resorts

Fujitsu General Australia

PREMIER PARTNERS

ISC Sport PLAYUP

PLATINUM PARTNERS

HOSTPLUS

Suttons Motors Pty Ltd

ASSOCIATE PARTNERS

ALCATEL

Allara Learning

Body Science

Colgate Palmolive

Nova 96.9 Pty Ltd

Nova Employment

Optus Networks

P&O Cruises

Parkview

Peter's of Kensington

South Sydney Junior Rugby League Club

Limited

OFFICIAL PARTNERS

Coca - Cola Amatil

Garlo's Pies

Metricon Homes

TM Lewin Australiay PTY LTD

Young Henrys

Zoom Video Communications

CORPORATE PARTNERS

1800 Flood

Able Liquid Waste

AnaB Designs

Asset Security Pty Ltd

ATS Land & Engineering Surveyors

Attard Agencies

Australian Turf Club

Baywash Dry Cleaning and Laundry Services

Beiersdorf Australia LTD

Best Signs

Brad Ryder

Capital City Waste Services Pty Ltd

Captain Cook Hotel

Cecil Lester

Cloud Print Group

Club Warehouse

CMC Interiors

Concrete Floor Protection

COSO Architecture

Data Quest

DD Corporate Pty Ltd

De Lorenzo Hari & Cosmetic Research PTY

LTD

Employsure Pty Ltd

Experience Sport PTY LTD

Fone Express Accessories

Freedom Foods

Green Options

Greg Johnson

Group Colleges Australia / Signature Tours

GSA Insurance Brokers

Guy Russo

Hollier Dicksons (Hershey's)

Icons of Sport

Integria Healthcare

KARI Aboriginal Resources

KH Electrical / Air Solutions

King O'Malley's

Kingsford Timber Mitre 10

Luna Park Sydney

Madison Sport Pty Ltd

Matraville Hotel

MG Logistics (Pty Ltd)

Mitronics

Murrays

NSW Department of Births, Deaths & Mar-

riages

Oatley Fine Wine Merchants

Park & Fly

Pier Hotel Botany

Pioneer Services

Prestige Joinery

PTP Fit

Randwick City Council

Reg Richardson

Reilly and Sons Food Services

Rix Refrigeration

SAAP Auto

Sands Hotel Maroubra

SB Sports Pty Ltd

Sharp

Sir Joseph Banks Hotel

SNR Logistics

Spot Productions

Storage Plus

Stormtech

Sydney Markets

The Randwick Club

Tom & Angela Ursino

Tonic Connective

TPF

Val Morgan

Viatek Technology

Walsh's Village Pharmacy

Wattle Grove Air

Whale Logistics

William Buck

SOUTH SYDNEY DISTRICT RUGBY LEAGUE FOOTBALL CLUB LIMITED

The Beginning...

South Sydney District Rugby League Football Club was formed at a public meeting held at Redfern Town Hall on 17 January 1908.

On March 5, 1908, the NSW Rugby League issued the Club its receipt No. 2 for their £ -1 - 1 - 0 affiliation fee.

The Club's first premiership match, also the first in the NSWRL competition, was played at Birchgrove Oval on Easter Monday, 20 April 1908. Souths defeated North Sydney 11-7. Winger Tommy Anderson scored Souths first try, with others added during the historic game by forwards Dick Green and Harold Butler, who also kicked a goal.

The Club was incorporated as a company limited by guarantee at a Special General Meeting on 13 June 1982.

The rebirth of the Rabbitohs began on 7 June, 2006 through a new partnership between Russell Crowe, Peter Holmes à Court and the 8000 Members of the Club. The voting Members of the Football Club voted by a 75.8% majority to convert the Club from a company limited by guarantee to a company limited by shares at an Extraordinary General Meeting held on 19 March 2006.

OUTSTANDING SEASONS

- 1925: Won the first, reserve and third grade premierships and City Cup. First grade was undefeated in its 12 matches the first and still the only team to win every game in a season.
- 1953: Won the first and reserve grade premierships, Club Championship and President's Cup (then the only interdistrict junior competition). Runner up in third grade, losing 11-9, after playing extra time.
- 1968: Won first and reserve grade premierships, Club Championships, President's Cup and Flegg Trophy. Third grade defeated 14-9 in preliminary final.
- 1969: Minor premiers and runner's up in first grade. Minor premiers in reserve grade. Won third grade premiership, Club Championship, Pre-season Competition, President's Cup, Flegg Trophy and Ball Cup.

TEAM ACHIEVEMENTS

PREMIERSHIPS AND COMPETITIONS

First Grade Premiers: 21

1908, 1909, 1914, 1918, 1925, 1926, 1927, 1928, 1929, 1931, 1932, 1950, 1951, 1953, 1954, 1955, 1967, 1968, 1970, 1971, 2014

First Grade Runners-Up: 13

1910, 1916, 1917, 1920, 1923, 1924, 1935, 1937, 1939, 1949, 1952, 1965, 1969

Reserve Grade Premiers: 20

1913, 1914, 1917, 1923, 1924, 1925, 1926, 1927, 1929, 1931, 1932, 1934, 1943, 1945, 1952, 1953, 1956, 1966, 1968, 1983

Reserve Grade Runners-Up: 7

1918, 1920, 1930, 1954, 1963, 1964, 1967

Third / Under 23 / Under 21 Grade Premiers: 10

1912, 1918, 1925, 1928, 1933, 1962, 1969, 1981, 1986, 1989

Third / Under 23 / Under 21 / Toyota Cup Runners-Up: 15

1913, 1926, 1934, 1935, 1936, 1942, 1952, 1953, 1954, 1956, 1961, 1966, 1970, 1987, 2010

Third Grade South Sydney affiliated Clubs Premiers: 7

1908 (Sydney), 1909 (S.S. Federal), 1910 (Sydney), 1913 (S.S. Federal), 1921, 1922 (Mascot), 1923 (Kensington)

```
World Club Challenge Champions (1976 - ): 1
2015 - defeated St Helens 39-0 at Lengtree Park. Record winning margin
Club Champions (1930 - ): 9
1932, 1933, 1952, 1953, 1954, 1967, 1968, 1969, 1989
City Cup Won (1912 - 1925, first grade): 4
1912, 1921, 1924, 1925
City Cup Runners-Up: 2
1914, 1917
Sports Ground Cup won (1912 - 1916, reserve grade): 3
1914, 1915, 1916 - won outright
League's Cup won (1917 - 1926 reserve grade): 4
1917, 1918, 1919, 1922
NRL Auckland Nines (2014 - ): 1
2015
Pre-season competition won (1962 - 1981, 1990 - 1995): 5
1966, 1969, 1972, 1978, 1994
Mid-week Knockout Cup won (1974 - 1989): 1
1971 as Tooth Cup
State Championship won (1932, 1939 - 1945): 1
1932
Sevens won (1988 - 2005): 1
1988
Nswrl Women's Runners Up (2018 - ): 1
2018
Nswrl Women's Minor Premiership (2018 - ): 1
2018
JUNIORS COMPETITIONS WON
Munn Cup (1908 - 1910): 3
1908, 1909, 1910 - won outright
President's Cup (1910 - ): 20
1936, 1942, 1943, 1951, 1953, 1960, 1961, 1962, 1963, 1964, 1965, 1968, 1969, 1971, 1972, 1974, 1977, 1980, 1982, 1983
H.J. Flegg Trophy (1961 - ): 8
```

1962, 1964, 1966, 1967, 1968, 1969, 1972, 1978

S.G. Ball Cup (1965 -): 10

1965, 1969, 1974, 1975, 1976, 1979, 1980, 1986, 1994, 1998

H. Matthews Cup (1970 -): 1

1974

Junior Club Championship (1982 -): 1

. . . .

1986

Lennox Cup (1947 - 1950): 1

1948

SUMMARY

78 NSWRL Grade competitions won

44 NSWRL Junior competitions won

Total: 122

LARGEST HOME GROUND ATTENDANCES

No specific Home Ground (1908 - 1927):

31,500 at Sydney Cricket Ground v St George, 18 June 1927

Sydney Sports Ground (1928 - 1947):

31,095 v Balmain, 4 June 1967

32,373 v Western Suburbs (Final), 16 September 1950, when not at home ground

Redfern Oval (1948 - 1987):

23,257 v Manly-Warringah, 19 July 1987

Sydney Football Stadium (1988 - 2005):

35,316 v Sydney Roosters, 15 March 2002 (competition round)

40,000 v Balmain, 10 September 1989 (Preliminary Final)

36,804 v St George Illawarra, 16 February 2002 (Charity Shield)

ANZ Stadium (2006 - current):

59,708 v Roosters, 6 September 2013 (competition round)

83,833 v Bulldogs, 5 October 2014 (Grand Final)

24,566 v St George Illawarra Dragons, 18 February 2006 (Charity Shield)

LARGEST ATTENDANCE AT ANY GROUND

ANZ Stadium; 83,833 v Bulldogs, Grand Final, 5 October 2014

HIGHEST SCORE AND BIGGEST WINNING MARGIN IN PREMIERSHIP GAME

67 – 0 Western Suburbs, Sydney Showground, 23 July 1910

INDIVIDUAL ACHIEVEMENTS

MOST GAMES IN FIRST GRADE: 309 John Sutton 2004 - current

MOST GAMES IN ALL GRADES: 337 John Sutton 2002 - current

FIRST GRADE SCORING FEATS

MOST POINTS IN CAREER: 1841 Eric Simms 1965 - 1975 (23 tries, 803 goals, 86 field goals)

MOST POINTS IN A SEASON: 265 Eric Simms 1969 (1 try, 112 goals, 19 field goals)

MOST POINTS IN A GAME: 29 Johnny Graves v Eastern Suburbs, Sydney Sports Ground, 7 June 1952 (3 tries, 10 goals)

MOST TRIES IN CAREER: 146 Nathan Merritt 2002 - 2014

MOST TRIES IN A SEASON: 29 Les Brennan 1954

MOST TRIES IN A GAME: 5 Harold Horder vs North Sydney 4 June 1917 and 14 July 1917; Alan Quinlivan vs University 11 July 1936; Don Manson vs University 17 April 1937; John Graves vs Eastern Suburbs 16 July 1949; Ian Moir vs Parramatta 1 June 1957; Eric Sladden vs Parramatta 10 August 1957; Nathan Merritt vs Parramatta 8 August 2011; Alex Johnston vs Penrith 2 July 2017

MOST GOALS IN CAREER: 890 Eric Simms 1965 - 1975

MOST GOALS IN SEASON: 131 Eric Simms 1969

MOST GOALS IN A GAME: 11 Eric Simms v Cronulla, 11 April 1969 and v Penrith 27 July 1969

MOST TRIES IN CAREER BY A FORWARD: 100 Bob McCarthy 1963 - 1975, 1978

MOST TRIES IN SEASON BY A FORWARD: 17 Bob McCarthy 1971

MOST TRIES IN A GAME BY A FORWARD: 4 Ernie Lapham v Glebe, 13 June 1925; v Balmain, 21 May 1927, North Sydney, 28 May 1927; Les Cowie v Balmain, 1 September 1956

AUSTRALIAN CAPTAINS IN TESTS/WORLD SERIES: 5 Arthur Hennessy, Clive Churchill, John Sattler, Bob McCarthy, Ron Coote

OTHER NATIONS CAPTAINS IN TESTS/WORLD CUPS: 4 Roy Asotasi (New Zealand, Samoa); Sam Burgess (England); Robbie Farah (Lebanon); Nigel Vagana (Samoa)

PLAYED FOR AUSTRALIA WHILE WITH SOUTH SYDNEY - 70

Tommy Anderson, Jim Armstrong, Alf Blair, Cecil Blinkhorn, Ray Branighan, Tim Brasher, Arthur Butler, Bill Cann, Mark Carroll, Clive Churchill, Michael Cleary, Arthur Conlin, Damien Cook, Ron Coote, Les Cowie, Frank Curran, Steve Darmody, Les Davidson, Jim Davis, Denis Donoghue, Terry Fahey, Harry Finch, Bryan Fletcher, Dane Gagai, Herb Gilbert, Bob Grant, John Graves, Howard Hallett, Ernie Hammerton, Greg Hawick, Arthur Hennessy, Bob Honan, Harold Horder, Greg Inglis, Brian James, Alex Johnston, Harry Kadwell, Clem Kennedy, John Kerwick, Jack Levison, Eric Lewis, Jim Lisle, Bob McCarthy, Eddie McGrath, Paddy Maher, Ian Moir, William 'Webby' Neill, Ray Norman, Alf O'Connor, Frank O'Connor, John O'Neill, Arthur Oxford, George Piggins, Denis Pittard, Bernie Purcell, Jack Rayner, Eddie Root, John Rosewell, Paul Sait, John Sattler, Eric Simms, Bill Spence, Gary Stevens, David Taylor, George Treweek, Dylan Walker, Elwyn Walters, Benny Wearing, Jack Why, Perce Williams

PLAYED FOR AUSTRALIA BEFORE OR AFTER PLAYED WITH SOUTH SYDNEY - 42

Braith Anasta, Royce Ayliffe, Peter Burge, Hugh Byrne, Darrell Chapman, Michael Crocker, Ron Crowe, Col Donohoe, Jim Dymock, Percy Fairall, Robbie Farah, Dane Gagai, Bob Gehrke, Brian Hambly, Shannon Hegarty, Terry Hill, Ray Hines, Johnny Hutchinson, Luke Keary, Matt King, Adam MacDougall, Ian Mackay, Mark McGaw, Keith Middleton, Jim Morgan, Webby Neill, Rex Norman, Claude O'Donnell, Bryan Orrock, Bill Owen, David Peachey, Russell Richardson, Ian Roberts, Craig Salvatori, Jim Serdaris, Glenn Stewart, Billy Thompson, Peter Tunks, Lote Tuqiri, Harry Wells, Graham Wilson, Craig Wing

PLAYED FOR SOUTH SYDNEY AND OTHER COUNTRIES - 63

* Indicates while with Souths

Fred Anderson (South Africa as guest), *Roy Asotasi (New Zealand, Samoa), *Kirisome Auva'a (Samoa), Bobby Banham (New Zealand), Nathan Brown (Italy), *George Burgess (England), Joe Burgess (England), *Sam Burgess (England, Great Britain), *Thomas Burgess (England), John Burke (Britain), *Tevita Cottrell (Fiji), Shannon Donato (Italy), *Adam Doueihi (Lebanon), *Angelo Dymock (Tonga), *David Fa'alogo (New Zealand, Samoa), *Joe Falemaka (Tonga), Robbie Farah (Lebanon), Joe Galuvao (New Zealand), Henderson Gill (Britain), *Tere Glassie (Cook Islands), Bryson Goodwin (New Zealand), *Terry Hermansson (New Zealand), Phil Howlett (Tonga), Lee Jackson (Britain), *Robert Jennings (Tonga), *David Kidwell (New Zealand), *Apisai Koroisau (Fiji), *Jeff Lima (Samoa), Filimone Lolohea (Tonga), Bernie Lowther (New Zealand), *Issac Luke (New Zealand) Willie Manu (Tonga), *Manase Manuokafoa (Tonga), Darren Maroon (Lebanon), Martin Masella (Tonga), Chris McQueen (England), Mark Minichiello (Italy), *Sitiveni Moceidreke (Fiji), Fuifui Moimoi (New Zealand, Tonga), *Zane Musgrove (Samoa), *Gene Ngamu (New Zealand), *Michael Oldfield (Tonga), *Eddie Paea (Tonga), David Penna (Italy), Eddy Pettybourne (USA), Tyrone Phillips (Fiji), Gary Price (Britain), Frank Puletua (Samoa), Ian Rubin (Russia), Sean Skelton (South Africa), *Alan Skene (South Africa), Craig Smith (New Zealand), *Jeremy Smith (New Zealand), *Tyran Smith (New Zealand), James Storer (Fiji), Brad Takairangi (New Zealand), *Fetuli Talanoa (Tonga), *Wallace Tangiiti (Cook Islands), *Tevita Junior Tatola (Tonga), Ben Te'o (Samoa), *Lote Tuqiri (Fiji), Nigel Vagana (New Zealand), *Nigel Vagana (Samoa), Taioalo Junior Vaivai (USA), *Jason Williams (New Zealand)

SOUTH SYDNEY JUNIOR PLAYERS WHO BECAME INTERNATIONALS - 63

Braith Anasta, Bob Banham, Alf Blair, Ray Branighan, Gordon Clifford, Ron Coote, Tevita Cottrell, Les Cowie, Steve Darmody, Shannon Donato, Denis Donoghue, Col Donohoe, Angelo Dymock, Jim Dymock, Harry Finch, Bryan Fletcher, Tere Glassie, Brian Hambly, Ernie Hammerton, Greg Hawick, Terry Hill, Keith Holman, Harold Horder, Alex Johnston, Harry Kadwell, Clem Kennedy, John Kerwick, Mark Kheirallah, Eric Lewis, Reni Maitua, Martin Masella, Bob McCarthy, Brian Moore, Brett Mullins, Wally O'Connell, Alf O'Connor, Frank O'Connor, Bryan Orrock, Arthur Oxford, Eddy Pettybourne, Tyrone Phillips, George Piggins, Bernie Purcell, Ian Roberts, Eddie Root, Paul Sait, Craig Salvatori, Jim Serdaris, Eric Simms,

Tyran Smith, Bill Spence, Gary Stevens, Brad Takairangi, Fetuli Talanoa, Billy Thompson, George Treweek, Jack Troy, Dylan Walker, Benny Wearing, Jack Why, Perce Williams, Graham Wilson, Craig Wing.

NEW SOUTH WALES STATE OF ORIGIN WHILE WITH SOUTH SYDNEY (1980-CURRENT) - 18

Phil Blake, David Boyle, Tim Brasher, Mark Carroll, Damien Cook, Angus Crichton, Les Davidson, Mario Fenech, Bryan Fletcher, Gary Hambly, Graham Lyons, Tony Melrose, Nathan Merritt, Ziggy Niszczot, Tony Rampling, Adam Reynolds, Peter Tunks, Craig Wing.

QUEENSLAND STATE OF ORIGIN WHILE WITH SOUTH SYDNEY (1980-CURRENT) - 9

Mitch Brennan, Michael Crocker, Ashley Harrison, Greg Inglis, Chris McQueen, Julian O'Neill, David Taylor, Ben Te'o

STATE OF ORIGIN CAPTAIN WHILE WITH SOUTH SYDNEY (1980-CURRENT) - 1 Greg Inglis (QLD)

STATE OF ORIGIN BEFORE OR AFTER SOUTH SYDNEY (1980-CURRENT) - 27

Braith Anasta (NSW), Royce Ayliffe (NSW), Jim Dymock (NSW), Terry Fahey (NSW), Robbie Farah (NSW), Dane Gagai (QLD), Tim Grant (NSW), Marty Gurr (NSW), David Hall (NSW), Shannon Hegarty (QLD), Terry Hill (NSW), Lindsay Johnston (NSW), Matt King (NSW), Adam MacDougall (NSW), Mark McGaw (NSW), Adam Muir (NSW), David Peachey (NSW), Nathan Peats (NSW), Ian Roberts (NSW), Ben Ross (QLD), Craig Salvatori (NSW), Jim Serdaris (NSW), Craig Smith (QLD), Glenn Stewart (NSW), Lote Tuqiri (QLD), Chris Walker (QLD), Rhys Wesser (QLD).

YOUNGEST PLAYER IN FIRST GRADE STARTING TEAM: Les Bell, 15 May 1943 v North Sydney, 17 years 4 months

YOUNGEST PLAYER IN FIRST GRADE AT ANY STAGE: Paul Mellor, replacement, 30 June 1991 v Gold Coast, 16 years 10 months

AWARD WINNERS

E.E. CHRISTENSEN PLAYER OF THE YEAR (1946 - 1977): Clive Churchill, 1949, 1950, 1952; Jack Rayner 1953; Ron Coote 1968, 1969

COACH OF THE YEAR (1971 -): George Piggins 1986, 1989; Anthony Seibold 2018

CLAUDE CORBETT MEMORIAL TROPHY (1946 -): Clive Churchill 1950, 1954

DALLY M PLAYER OF THE YEAR (1980 -): Robert Laurie 1980

DALLY M POSITIONAL AND OTHER AWARDS (1980 -): Robert Laurie 1980 (Five-eighth of the year); Nathan Gibbs 1980 (Second-rower of the year); Mick Pattison 1981 (Five-eighth of the year); George Piggins 1986 (Coach of the Year); Ian Roberts 1987 (Prop of the year); Phil Blake 1989 (Five-eighth of the year); George Piggins 1989 (Coach of the Year); Matt Parsons 1999 (Prop of the year); Nathan Merritt 2006 (Top try scorer of the year); Chris Sandow 2008 (Rookie of the year); Nathan Merritt 2009 (Peter Frilingos memorial award for headline moment of the year); Nathan Merritt 2011 (Top try scorer of the year); Chris Sandow 2011 (Top point scorer of the year); Adam Reynolds 2012 (Rookie of the year); George Burgess 2013 (Rookie of the year); Greg Inglis 2013 (Fullback of the year, Provan-Summons Medal); Burgess Family 2013 (Peter Frilingos memorial award for headline moment of the year); Sam Burgess 2014 (Lock of the year); Damien Cook 2018 (Hooker of the Year, Provan-Summons Medal); Anthony Seibold 2018 (Coach of the Year)

RUGBY LEAGUE WEEK PLAYER OF THE YEAR (1970 -): Bob Grant 1971

ROTHMAN'S MEDAL (1968 - 1996): Denis Pittard 1969, 1971

SYDNEY MORNING HERALD BEST & FAIREST: Clive Churchill 1952; Fred Nelson 1959; Richie Powell 1964; Denis Pittard 1971, 1973

HARRY SUNDERLAND MEDAL (1964 -): Ron Coote 1970

TELEGRAPH-TCN9 PLAYER OF THE YEAR (1946 - 1967): Ron Coote 1967

KEN STEPHEN CITIZENSHIP AWARD (1988 -): Michael Andrews 1993

RUGBY LEAGUE INTERNATIONAL FEDERATION (RLIF) INTERNATIONAL PLAYER OF THE YEAR AWARD (2008 -): Sam Burgess 2014

GEORGE PIGGINS MEDAL (2003 -): Bryan Fletcher 2003, Ashley Harrison 2004, Peter Cusack 2005, David Fa'alogo 2006, Roy Asotasi 2007, Luke Stuart 2008, John Sutton 2009, Issac Luke 2010, Nathan Merritt 2011, John Sutton 2012, Greg Inglis/John Sutton 2013, Sam Burgess 2014, Greg Inglis 2015, Sam Burgess 2016, Sam Burgess 2017, Damien Cook 2018

2018 CO-MAJOR PARTNERS





2018 PREMIER PARTNERS







2018 PLATINUM PARTNERS





2018 ASSOCIATE PARTNERS























2018 OFFICIAL PARTNERS

























NRL RESULTS - PREMIERSHIP MATCHES 2018

_										
Round	Date	Opposition	Venue	Home/ Away	For	Against	Win/ Loss	Tries	Goals	Field Goals
1	Saturday 10 March 2018	New Zealand Warriors	Optus Stadium, Perth	Home	20	32	Loss	Richard Kennar 2	Adam Reynolds 2	
2	Saturday 17 March 2018	Penrith Panthers	Panthers Stadium	Away	14	18	Loss	Cody Walker Damien Cook	Adam Doueihi 3	
3	Saturday 24 March 2018	Manly- Warringah Sea Eagles	ANZ Stadium	Home	34	6	Win	Robert Jennings 3 Richard Kennar 2 Alex Johnston Hymel Hunt	Adam Doueihi 3	
4	Friday 30 March 2018	Canterbury- Bankstown Bulldogs	ANZ Stadium	Home	20	16	Win	Greg Inglis Braidon Burns Hymel Hunt Cameron Murray	Adam Doueihi 2	
5	Friday 6 April 2018	St George Illawara Dragons	Jubilee Oval	Away	12	16	Loss	Cody Walker Greg Inglis	Adam Doueihi Adam Reynolds	
6	Thursday 12 April 2018	Sydney Roosters	Allianz Stadium	Away	26	14	Win	Robert Jennings Angus Crichton Greg Inglis John Sutton	Adam Reynolds 5	
7	Saturday 21 April 2018	Canberra Raiders	Central Coast Stadium	Home	42	22	Win	Robert Jennings 2 Alex Johnston Cody Walker Greg Inglis Richard Kennar Jason Clark	Adam Reynolds 7	
8	Thursday 26 April 2018	Brisbane Broncos	ANZ Stadium	Home	20	24	Loss	Cody Walker Alex Johnston John Sutton	Adam Reynolds 4	
9	Friday 4 May 2018	Newcastle Knights	McDonald Jones Stadium	Away	36	18	Win	Robert Jennings Cody Walker Campbell Graham Dane Gagai Damien Cook Greg Inglis	Adam Reynolds 6	
10	Sunday 13 May 2018	St George Illawarra Dragons	ANZ Stadium	Home	24	10	Win	Hymel Hunt Angus Crichton Campbell Graham Greg Inglis	Adam Reynolds 4	
11	Saturday 19 May 2018	North Queensland Cowboys	1300SMILES Stadium	Away	20	19	Win	George Burgess Damien Cook	Adam Reynolds 6	
12	Saturday 26 May 2018	New Zealand Warriors	Mt Smart Stadium	Away	30	10	Win	George Burgess Robert Jennings Greg Inglis Thomas Burgess John Sutton	Adam Reynolds 5	
13	Friday 1 June 2018	Cronulla- Sutherland Sharks	ANZ Stadium	Home	22	14	Win	Thomas Burgess 2 Campbell Graham	Adam Reynolds 5	
14	Friday 8 June 2018	Gold Coast Titans	Cbus Super Stadium	Away	18	16	Win	Adam Doueihi Cody Walker Alex Johnston	Adam Reynolds 3	
15	Thursday 14 June 2018	Parramatta Eels	ANZ Stadium	Away	42	24	Win	Robert Jennings 4 Alex Johnston 2 Hymel Hunt Thomas Burgess	Adam Reynolds 5	

Round	Date	Opposition	Venue	Home/ Away	For	Against	Win/ Loss	Tries	Goals	Field Goals
16	Sunday 1 July 2018	North Queensland Cowboys	Barlow Park, Cairns	Home	21	20	Win	Adam Reynolds Cody Walker Campbell Graham Robert Jennings	Adam Reynolds 2	Adam Reynolds
17	Bye									
18	Saturday 14 July 2018	Canterbury- Bankstown Bulldogs	ANZ Stadium	Away	24	6	Win	Robert Jennings 3 Adam Reynolds	Adam Reynolds 4	
19	Saturday 21 July 2018	Wests Tigers	ANZ Stadium	Away	6	22	Loss	Cody Walker	Adam Reynolds	
20	Saturday 28 July 2018	Parramatta Eels	ANZ Stadium	Home	26	20	Win	Dane Gagai 2 Campbell Graham 2 Robert Jennings	Adam Reynolds 3	
21	Friday 3 August 2018	Melbourne Storm	ANZ Stadium	Home	30	20	Win	Hymel Hunt Sam Burgess Adam Doueihi Damien Cook Alex Johnston	Adam Reynolds 5	
22	Friday 10 August 2018	Sydney Roosters	ANZ Stadium	Home	14	18	Loss	Adam Reynolds Hymel Hunt	Adam Reynolds 3	
23	Thursday 16 August 2018	Brisbane Broncos	Suncorp Stadium	Away	18	38	Loss	Richard Kennar 2 Hymel Hunt	Adam Reynolds 3	
24	Saturday 25 August 2018	Canberra Raiders	GIO Stadium	Away	12	24	Loss	Cody Walker Greg Inglis	Adam Reynolds 2	
25	Thursday 30 August 2018	Wests Tigers	ANZ Stadium	Home	51	10	Win	Robert Jennings Angus Crichton Cody Walker Campbell Graham Adam Reynolds Alex Johnston Thomas Burgess John Sutton	Adam Reynolds 8	Adam Reynolds
Qualifying Final	Friday 8 September 2018	Melbourne Storm	AAMI Park	Away	28	29	Loss	Greg Inglis 2 Dane Gagai Robert Jennings Cameron Murray	Adam Reynolds 4	
Semi Final	Saturday 15 September 2018	St George Illawarra Dragons	ANZ Stadium	Home	13	12	Win	Adam Reynolds	Adam Reynolds 3	Adam Reynolds 3
Preliminary Final	Saturday 22 September 2018	Sydney Roosters	Allianz Stadium	Away	4	12	Loss		Adam Reynolds 2	

2018 CLUB AWARDS

George Piggins Medal NRL Best and Fairest – Damien Cook
Jack Rayner Players' Player award – Sam Burgess
Bob McCarthy Clubman of the Year award – John Sutton
John Sattler Rookie of the Year award – Adam Doueihi
Roy Asotasi Members' Choice award – Damien Cook
The Burrow Appreciation award (NRL) – Damien Cook
The Burrow Appreciation award (Women's) – Chloe Caldwell and Grace Uluiburotu
Women's Best and Fairest award – Maddison Studdon
Women's Players' Player award – Chloe Caldwell and Taleena Simon

2018 NRL PLAYER STATISTICS

SURNAME	FIRST NAME	TOTAL GAMES	TRIES	GOALS	FIELD GOALS	TOTAL POINTS
Britt	Dean	3	0	0	0	0
Burgess	George	27	2	0	0	8
Burgess	Sam	23	1	0	0	4
Burgess	Thomas	27	5	0	0	20
Burns	Braidon	5	1	0	0	4
Clark	Jason	21	1	1	0	6
Cook	Damien	25	4	0	0	16
Crichton	Angus	25	3	0	0	12
Doueihi	Adam	15	2	9	0	26
Farah	Robbie	2	0	0	0	0
Fuimaono	Tyrell	4	0	0	0	0
Gagai	Dane	25	4	0	0	16
Graham	Campbell	16	7	0	0	28
Hiroti	Mawene	1	0	0	0	0
Hunt	Hymel	18	7	0	0	28
Inglis	Greg	19	10	0	0	40
Jennings	Robert	21	19	0	0	76
Johnston	Alex	24	8	0	0	32
Kennar	Richard	8	7	0	0	28
Murray	Cameron	25	2	0	0	8
Nicholls	Mark	12	0	0	0	0
Reynolds	Adam	24	5	93	5	211
Sutton	John	27	4	0	0	16
Tatola	Tevita	24	0	0	0	0
Turner	Kyle	1	0	0	0	0
Walker	Cody	27	12	0	0	48
	TOTAL	449	104	103	5	627

2018 NRL LADDER

CLUE	3	PLAYED	WON	DRAWN	LOST	BYE	FOR	AGAINST	DIFFERENCE	POINTS %	POINTS
1	Sydney Roosters	24	16	0	8	1	542	361	+181	150.14%	34
2	Melbourne Storm	24	16	0	8	1	536	363	+173	147.66%	34
3	South Sydney Rabbitohs	24	16	0	8	1	582	437	+145	133.18%	34
4	Cronulla-Sutherland Sharks	24	16	0	8	1	519	423	+96	122.70%	34
5	Penrith Panthers	24	15	0	9	1	517	461	+56	112.15%	32
6	Brisbane Broncos	24	15	0	9	1	556	500	+56	111.20%	32
7	St George Illawarra Dragons	24	15	0	9	1	519	472	+47	109.96%	32
8	New Zealand Warriors	24	15	0	9	1	472	447	+25	105.59%	32
9	Wests Tigers	24	12	0	12	1	377	460	-83	81.96%	26
10	Canberra Raiders	24	10	0	14	1	563	540	+23	104.26%	22
11	Newcastle Knights Canterbury-Bankstown	24	9	0	15	1	414	607	-193	68.20%	20
12	Bulldogs	24	8	0	16	1	428	474	-46	90.30%	18
13	Gold Coast Titans	24	8	0	16	1	449	521	-72	86.18%	18
14	North Queensland Cowboys	24	8	0	16	1	472	582	-110	81.10%	18
15	Manly-Warringah Sea Eagles	24	7	0	17	1	500	622	-122	80.39%	16
16	Parramatta Eels	24	6	0	18	1	374	550	-176	68.00%	14

NSW CUP RESULTS - NORTH SYDNEY BEARS - PREMIERSHIP MATCHES 2018

Round	Date	Opposition	Venue	Home/ Away	For	Against	Win/ Loss	Tries	Goals	Field Goals
1	Saturday 10 March 2018	New Zealand Warriors	Mt Smart Stadium	Away	24	16	Win	Josh Cook 2 Ethan Abou-Ghaida Kane Allan Tyrone Taukamo	Kieran Hayman 2	
2	Saturday 17 March 2018	Penrith Panthers	Panthers Stadium	Away	18	28	Loss	Kurtis Preece Tarquinn Butler Arisento Bou-Sleiman	Dean Hawkins 3	
3	Saturday 24 March 2018	St George Illawarra Dragons	Ron Costello Oval	Away	18	44	Loss	Kyle Tukapua Brandon Shoveller Kell O'Brien	Treymaine Brown 2 Kieran Hayman	
4	Saturday 31 March 2018	Penrith Panthers	Panthers Stadium	Away	18	25	Loss	Campbell Graham 2 Josh Cook Jake Tago	Dean Hawkins	
5	Saturday 7 April 2018	Newcastle Knights	McDonald Jones Stadium	Away	14	36	Loss	Ethan Abou Ghaida 2 Josh Cook	Kieran Hayman	
6	Saturday 14 April 2018	Wests Tigers	North Sydney Oval	Home	28	6	Win	Kell O'Brien 2 Ethan Abou- Ghaida Tyrone Taukamo Nicholas Mougios	Kieran Hayman 4	
7	Sunday 22 April 2018	Mounties	North Sydney Oval	Home	26	12	Win	Tyrone Taukamo 2 Nicholas Mougios Josh Cook	Kieran Hayman 5	
8	Friday 27 April 2018	Newcastle Knights	North Sydney Oval	Home	18	28	Loss	Tyrone Taukamo 2 Ethan Abou-Ghaida	Kieran Hayman 3	
9	No games									
10	No games									
11	Saturday 19 May 2018	Manly- Warringah Sea Eagles	Leichhardt Oval	Home	24	30	Loss	Kurtis Preece 3 Kieran Hayman	Kieran Hayman 4	
12	Sunday 27 May 2018	Parramatta Eels	Ringrose Park	Away	14	46	Loss	Matthew French Corey Browne- Higginbotham Kyle Tukapua	Kieran Hayman	
13	Saturday 2 June 2018	Manly- Warringah Sea Eagles	North Sydney Oval	Away	30	4	Win	Kyle Tukapua 2 Josh Cook Kell O'Brien Sean Sabutey	Kieran Hayman 4	
14	Saturday 30 June 2018	Canterbury- Bankstown Bulldogs	North Sydney Oval	Home	6	30	Loss	Jake Tago	Kieran Hayman	
15	Sunday 17 June 2018	Wests Tigers	Campbelltown Stadium	Away	16	42	Loss	Jake Tago 2 Kyle Tukapua	Kieran Hayman 2	
16	No games									
17	Saturday 7 July 2018	Sydney Roosters	Henson Park	Away	18	34	Loss	Jesse Arthars Blake Taaffe Ethan Abou- Ghaida	Kieran Hayman 3	

2018 NSW CUP RESULTS 13TH ANNUAL REPORT

Round	Date	Opposition	Venue	Home/ Away	For	Against	Win/ Loss	Tries	Goals	Field Goals
18	Saturday 14 July 2018	Cronulla- Sutherland Sharks	North Sydney Oval	Home	12	48	Loss	Kurtis Preece Josh Cook	Blake Taaffe 2	
19	Sunday 22 July 2018	St George Illawarra Dragons	North Sydney Oval	Home	16	46	Loss	Jonathan Mitsias Josh Cook Nicholas Mougios	Blake Taaffe 2	
20	Saturday 28 July 2018	Mounties	Aubrey Keech Reserve	Away	10	38	Loss	Treymaine Brown Sean Sabutey	Blake Taaffe	
21	Bye									
22	Sunday 12 August 2018	Cronulla- Sutherland Sharks	North Sydney Oval	Home	10	36	Loss	Maila Chan-Foon Kyle Tukapua	Blake Taaffe	
23	Saturday 18 August 2018	Canterbury- Bankstown Bulldogs	Belmore Sports Ground	Away	6	32	Loss	Luke Casson	Blake Taaffe	
24	Saturday 25 August 2018	New Zealand Warriors	North Sydney Oval	Home	6	30	Loss	Kane Allan	Kieran Hayman	



2018 NSW CUP RESULTS

2018 NSW CUP LADDER

CLUB		PLAYED	WON	DRAWN	LOST	BYE	FOR	AGAINST	DIFFERENCE	POINTS %	POINTS
1 Newcast	le Knights	24	17	0	3	34	648	348	300	186.21%	42
2 Cronulla	Sutherland Sharks	24	15	2	3	4	526	369	157	142.55%	40
3 Penrith F	anthers	24	14	0	6	4	426	313	113	136.10%	36
4 Mountie	3	24	14	0	6	4	448	386	62	116.06%	36
5 Sydney F	Roosters	24	11	1	8	4	536	476	60	112.61%	31
Parrama 6		24	11	0	9	4	536	414	122	129.47%	30
7	ıry-Bankstown	24	10	0	10	4	454	348	106	130.46%	28
Bulldogs		24	7	1	12	4	441	465	-24	94.84%	23
0	e Illawarra Dragons arringah Sea Eagles	24	7	0	13	4	381	520	-139	73.27%	22
10	land Warriors	24	6	0	14	4	326	489	-163	66.67%	20
11 North Sy	dney Bears	24	4	0	16	4	332	611	-279	54.34%	16
12 Wests Ti	gers	24	2	0	18	4	240	555	-315	43.24%	12



2018 HARVEY NORMAN CUP RESULTS

Round	Date	Opposition	Venue	Home/ Away	For	Against	Win/ Loss	Tries	Goals	Field Goals
1	Saturday 24 March 2018	CRL Newcastle	Redfern Oval	Home	54	4	Win	Jasmim Allende 2 Eunice Grimes 2 Chloe Caldwell Nakia Davis-Welsh Emma Gillogly Sharon McGrady Taleena Simon	Maddison Studdon 9	
2	Friday 30 March 2018	Canterbury- Bankstown Bulldogs	ANZ Stadium	Home	46	8	Win	Jasmin Allende 2 Maddison Studdon 2 Karri Doyle Sharon McGrady Taleena Simon Grace Uluiburotu	Maddison Studdon 7	
3	Saturday 7 April 2018	Cronulla Caringbah	Sharks Academy Field	Away	40	6	Win	Lavina O'Mealey 2 Jasmin Allende Karri Doyle Eunice Grimes Kimbaley Kershaw Sharon McGrady Taleena Simon	Maddison Studdon 4	
4	Saturday 14 April 2018	Cabramatta	New Era Stadium	Away	24	18	Win	Nikitah Wilson 2 Lavina O'Mealey Taleena Simon Mary Taupau	Maddison Studdon 2	
5	Sunday 22 April 2018	North Sydney Bears	Erskineville Oval	Home	32	4	Win	Nakia Davis-Welsh 2 Eunice Grimes 2 Sharon McGrady Taleena Simon	Maddison Studdon 4	
6	Thursday 26 April 2018	Mounties	ANZ Stadium	Home	26	8	Win	Taleena Simon 2 Eunice Grimes Kimbaley Kershaw Lavina O'Mealey	Maddison Studdon 3	
7	Bye									
8	Sunday 13 May 2018	Brothers Penrith	ANZ Stadium	Home	18	18	Draw	Taleena Simon 2 Nakia Davis-Welsh	Maddison Studdon 3	
9	Saturday 26 May 2018	Wentworthville Magpies	Norford Park	Away	78	2	Win	Taleena Simon 6 Nakia Davis-Welsh 3 Ianeta Baker Karri Doyle Lavina O'Mealey Maddison Studdon Eloise Vunakece Kowana Welsh	Maddison Studdon 9	
10	Saturday 9 June 2018	CRL Newcastle	Morry Breen Oval	Away	4	24	Loss	Mary Taupau	Dean Hawkins 6	
11	Вуе									
12	Saturday 30 June 2018	Canterbury- Bankstown Bulldogs	Belmore Sports Ground	Away	14	14	Draw	Taleena Simon 3	Maddison Studdon	
13	Sunday 8 July 2018	Cabramatta	Redfern Oval	Home	28	14	Win	Taleena Simon 2 Lavina O'Mealey 2 Emma Gillogly	Maddison Studdon 4	
14	Saturday 14 July 2018	North Sydney Bears	North Sydney Oval	Away	40	4	Win	Bryanna Murray 3 Taleena Simon 3 Kyara Nean Emma Gillogly	Maddison Studdon 4	
Major Semi Final	Saturday 28 July 2018	Mounties	Leichhardt Oval	Home	12	14	LOSS	Chloe Caldwell Rebecca Riley	Maddison Studdon 2	
Preliminary Final	Saturday 4 August 2018	Cabramatta	Leichhardt Oval	Home	26	12	WIN	Nakia Davis-Welsh 3 Taleena Simon 2	Maddison Studdon 3	
Grand Final	Friday 10 August 2018	Mounties	ANZ Stadium	Home	10	12	LOSS	Taleena Simon Sharon McGrady	Maddison Studdon	





2018 HARVEY NORMAN NSW WOMEN'S PREMIERSHIP PLAYER STATISTICS

SURNAME	FIRST NAME	TOTAL GAMES	TRIES	GOALS	FIELD GOALS	TOTAL POINTS
Allende	Jasmin	4	5	0	0	20
Baker	laneta	5	1	0	0	4
Baker	Mikayla	3	0	0	0	0
Caldwell	Chloe	13	2	0	0	8
Davis-Welsh	Nakia	10	10	0	0	40
Doyle	Karri	15	3	0	0	12
Gillogly	Emma	10	3	0	0	12
Grimes	Eunice	8	6	0	0	24
Johnson	Narikah	4	0	0	0	0
Kershaw	Kimbaley	14	2	0	0	8
Lamb	Rikka	5	1	0	0	0
Leifi	Donita	2	0	0	0	0
Maza	Kiara	1	0	0	0	0
McGrady	Sharon	12	5	0	0	20
Moale	Moniqca	5	0	0	0	0
Murray	Bryanna	2	3	0	0	12
Nean	Kyara	14	1	0	0	4
O'Mealey	Lavina	13	7	0	0	28
Phillips	Carly	6	0	0	0	0
Potter	Jessica	7	0	0	0	0
Riley	Rebecca	9	1	0	0	4
Simon	Taleena	14	25	0	0	104
Studdon	Maddison	15	3	56	0	124
Tallon	Courtney	5	0	0	0	0
Taupau	Mary	3	2	0	0	8
Uluiburotu	Grace	12	1	0	0	4
Vunakece	Eloise	11	1	0	0	4
Waters	Meleanna	13	0	0	0	0
Welsh	Kowana	7	1	0	0	4
Wilson	Nikitah	13	2	0	0	8
	TOTAL	255	85	56	0	452

2018 HARVEY NORMAN NSW WOMEN'S PREMIERSHIP LADDER

CLUE	3	PLAYED	WON	DRAWN	LOST	BYE	FOR	AGAINST	DIFFERENCE	POINTS %	POINTS
1	South Sydney Rabbitohs	14	9	2	1	2	370	120	250	308.33%	24
2	Mounties	14	9	0	3	2	341	123	218	277.24%	22
3	Cabramatta	14	7	0	5	2	288	184	104	156.52%	18
4	Cronulla Caringbah	14	7	0	5	2	269	183	86	146.99%	18
5	CRL Newcastle	14	6	0	6	2	257	209	48	122.97%	16
6	Brothers Penrith	14	5	2	5	2	216	209	7	103.35%	16
7	Canterbury-Bankstown	14	5	1	6	2	210	192	18	109.38%	15
	Bulldogs										
8	North Sydney Bears	14	3	1	8	2	157	207	-50	75.85%	11
9	Wentworthville Magnies	14	0	0	12	2	36	721	-685	4.99%	4

LIFE MEMBERS 13TH ANNUAL REPORT

LIFE MEMBERS

(Life Membership began being awarded in 1961)

The Hon. Anthony Norman Albanese (2013)

Mr Michael John Andrews (1996)

Mr Roy Asotasi (2014)

Mr Darrell Maxwell Bampton, OAM (1994)

Ms Michelle May Booth (2018)

Mr David Wayne Boyle (1997)

Mr Arthur James Branighan (2012)

Mr Raymond John Branighan (1991)

The Hon. Laurence John Brereton (2014)

Mr Neville Cameron (1992)

Mrs Joyce Ivy Churchill, née Martin (2007)

The Hon. Michael Arthur Cleary, AO (1980)

Mr Thomas Henry Cocking (1982)

Mr Craig James Coleman (1995)

Mr Ronald Joseph Coote, AM (1990)

Dr Terry Coulits (2015)

Mr Russell Ira Crowe (2004)

Mr Lesley John Davidson (2007)

Mr Andrew Christopher Denton (2010)

Mr John Henry 'Mick' Falla (1991)

Mr Mario Fenech (1997)

Mr Carmen Charles Gallico (2014)

Mr Sean Terence Garlick (2011)

Mr Scott Geddes (2013)

Dr Nathan John Gibbs (1995)

Mr Robert John Grant (1993)

The Hon. Nicholas Frank Hugo Greiner, AC (2010)

The Hon. Deirdre Mary Grusovin, née Brereton, AM (2014)

Mr Gary Stephen Hambly (2009)

Mr Ross Edward Harrington (2010)

Mr James Lawler Hatfield (2017)

Mr Gregory Rawson Hawick (1990)

Mr Anthony Henderson (1993)

Mr Robert Emmett Honan (2009)

Mr Brian Knight James (2002)

Mr Dennis Henry Lee (1994)

Mr Raymond George Martin, AM (2016)

Mr Robert John McCarthy, MBE (1972)

Mr Keith William Arthur McCraw (2012)

Mr Steve Edward McDermott (2017)

Mr Robert Howard McMillan (2003)

Mr Paul Stephen Mellor (2011)

Mr Nathan Deane Merritt (2015)

Mr Henry Frederick Morris, OAM (1997)

Mr Brian Murray (1983)

Mr Darryl Roy Neville (2016)

Mr Zbignew 'Ziggy' Niszczot (2003)

Mr Terence William Parker (1986)

Mr Richard Powell (2004)

Mr Russell Edwin Pratt (1988)

Mr Anthony Rampling (2010)

Mr Shane Lawrence Rigon (2011)

Mr John B. Riordan (1977)

Mr Ian Roberts (2009)

Mr Eric Michael Robinson (2003)

Mr Bradford Varley Ryder (2013)

Mr Paul Joseph Sait (1991)

Mr John William Sattler (1972)

Mr Eric John Simms (1974)

Mr Gary Richard Stevens (1987)

Mr Wayne Arthur Stevens (1993)

Mr Kenneth Gordon Stewart (1994)

Mr Kerry Matthew Stokes, AC (2004)

Mr Luke Stuart (2012)

Mr Peter Anthony Tunks (2011)

Mr Elwyn Aubrey Walters (2004)

Mr Michael Roy Whitney (2009)

Mr Jeffrey Mervyn Withers (2003)

DECEASED

(Year Awarded, Year Deceased)

Mr Sidney Joseph Anderson (1962, 1987)

Mr Harold Baker (1963, 1965)

Mr Samuel George Ball (1961, 1969)

Mr Leslie James Bell (1962, 2003)

Mr Cyril Rhodes Blinkhorn (1961, 1977)

Mr Eric Charles Bonner (1983, 2008)

Mr Thomas George Brock (1993, 1997)

Mr Thomas Francis Brogan (1968, 1961)

Mr Kenneth Francis Brogan (1961, 2006)

Mr Robert Bernard Byrne (2010, 2010)

Mr Clive Bernard Churchill, AM (1961, 1985)

Mr Daniel Clement (2004, 2008)

Mr Albert Edward Clift (1981, 2005)

Mr John Henry Ernest Coleman (2003, 2003)

Mr Peter Collins (1965, 1980)

Mr. Leslie Gordon Cowie, OAM (1961, 1997)

Mr John Ernest Coyne (1984, 2009)

Mr John James Coyne (1961, 1986)

Mr Harold James Cunningham (1961, 1964)

Mr Leonard Thomas Devine (1986, 2008)

Mr Denis Reginald Donoghue (1961, 1993)

Mr Norman Charles Donovan (1996, 2003)

Mr John Thomas Duggan (1991, 1994)

Mr Economos John Economos (1982, 2011)

Mr William Abraham Fletcher (1966, 1969)

Mr Reginald Murray Fridd (1993, 1996)

Mr Edward Stephen Fry (1962,

Mr Charles Henry Gibson (1969, 2010)

Mr Walter Albert Hackett (1967, 1974)

Mr Wilhelm Edward Augustus Hahn (1978, 1980)

Mr George Ernest Howard Hallett (1961, 1970)

Mr Ernest Alfred Hammerton, OAM (1962, 1991)

Mr George William Hansen (1961, 1973)

Mr Alan Heiler (1996, 2017)

Mr Patrick Darcy Hills, AO (1989, 1992)

Mr Harold Norman Horder (1967, 1979)

Mr John Percival Anthony Horne (1961, 1987)

Mr Ivan William Jones (2002, 2015)

Mr John Terrance Jones (1998, 1998)

Mr Harold James Kadwell (1991, 1999)

Mr Clement Michael Kennedy (1978, 2010)

Mr Morton Donald Isaacson [Don Lane] (1973, 2009)

Mr Kevin Joseph Lang (1989, 2017)

Mr John Edward Lawrence (1967, 1973)

Mr Victor Harold Lawrence (1996, 2008)

Mr Ronald James Lisle (1992, 2003)

Mr Albert Henry Lupton (1985, 1993)

Mr Charles John Lynch (1967, 1968)

Mr James Raymond Mason (1965, 2005)

Mr Thomas McDowell (1995, 1998)

Mr John Joseph McGrath (1963, 1966)

Ms Eileen McLoughlin (2002, 2013)

Mr Robert Lindsay Moses (2009, 2017)

Mr Norman Donald Nilson (1962, 2017)

Mr Alfred William O'Connor (1963, 1970)

Mr Patrick O'Grady (1998, 2005)

Mr John Bernard O'Neill (1984,

Mr Bernard Martin Purcell (1961, 2001)

Mr Rupert John Rayner (1968, 2008)

Mr Cecil Arthur Saunders (1967, 1981)

Mr Clifford Trevor Smailles (1994, 2005)

Mr George Smith (1994, 2005) Mr David R. Spring Esq (1963,

1968)

Mr Victor James Tait (1961, 1972)

Mr Ralph Leonard Thistlethwaite (1995, 2004)

Mr Jack Thom (1972, 1993)

Mr Albert George Treweek (1987,

Mr Walter Ronald Watsford (1985, 2017)

Mr David Robert Watson (1963,

Mr Benjamin Thomas Wearing

(1961, 1968) Mr George Frederick William Wells (1963, 1968)

Mr Frederick West (1993, 2005)

Mr Percival Edmund Williams (1990, 1996)

Mr Roy Albert Willmette (1990, 2016)

Mr Arthur Thomas Wood (1963, 1964)

The following people were awarded the Perpetual Membership in 1994:

Mr Alan Belford Jones, AO (1994)

Mr Kerry Francis Bullmore Packer, AC (1994, 2005)

NOTES:

